

LIST PRICES

JOHNSON HARDWARE

Manufacturing World Class
Door Hardware Since 1958
LP-1021 October 1, 2021
For info/order call: 574-293-5664

Order by e-mail:

sales@johnsonhardware.com

Web Site:

www.johnsonhardware.com

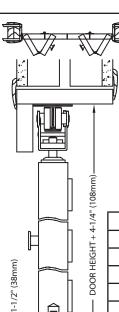
L.E. Johnson Products, Inc. 2100 Sterling Avenue Elkhart, IN 46516



Bifold Hardware	DANSON HARDWARE	<u> </u>	Miscellaneous Hardware
200FD	Engineered Excellence	3	Door Display22
100FD		3	Valet Rod
111FD	•••••	4	vaict nou22
170A	•••••	4	Cli di un Danna a Hambarana a di Indonesia
1700	•••••	5	Sliding Bypass Hardware
1718/1738/1734	••••	5	Engineered Excellence
1770	•••••	5	200SD23
1825	•••••	6	100SD23
1838	•••••	6	111SD24
1601		7	134F24
			138F25
Multi-Fold Hardware	Johnson		118F25
Multi-Fold Haldware	Olinson /\		2200F26
200RD	Engineered Excellence	7	2204F26
100RD	,		222227
1700RD	,	······	220027
1740	,	······	116628
1/40	,		
Wall Mounted Hardw	Are Johnson Engineered Excellence	— —9	
2610F/2610FB	•••••••••	9	Multiple-Door Hardware
Pocket Door Hardwa	ro Johnson		Engineered Excellence
Pocket Door Hardwa	re Johnson -		200MD29
	Engineered Excellence		100MD29
2000		10	111MD29
2060	••••••	10	
1500HD	••••••	11	
1500SC	••••••	12	Bulk Items and Retail Packs
1060	••••••	12	Engineered Excellence
	••••••		Bulk Track30
	••••••	13	Merchandisers31
1500PF	••••••	14	Retail Bubble Packs32
	••••••		Bulk Parts33-36
2710	••••••	15	Daix I at to
	••••••		Deline Information
	••••••		Policy Information36
	••••••	16	
200BP	••••••	17	
200MP	••••••	17	
	••••••	18	
100BP	••••••	18	
	••••••	19	
	••••••		
	••••••		
	••••••		
1521/1534	••••••	21	
2800F	••••••	21	
2041/1515	,,,,,,,,,,,,,,,,,,,,,,,,,,,,,,,,,,,,,,,	22	







Item No.	Opening Size	Lbs/Case Qty.	Pkg. List	Bulk List
200FD482	48" 2 Door	Bulk only	Bulk only-5/Case	
200FD602	60"2 Door	Bulk only	y-5/Case	\$110.41
200FD722	72″2 Door	6/1	\$130.96	\$117.79
200FD962	96" 2 Door	8/1	\$148.57	\$134.54
200FD484	48"4 Door	Bulk only-5/Case		\$167.18
200FD604	60"4 Door	Bulk only-5/Case		\$175.11
200FD724	72"4 Door	Bulk only-5/Case		\$182.49
200FD964	96"4 Door	Bulk only-5/Case		\$199.24
2003	3.5x3.5 Hinge	9/10 pair	\$14.43/pair	

2 Door	Components
2 0001	Components

2 Door Components		
Qty	Part #	
1	200 Track	
1	2010 Pivot Lock	
1	2001 Pivot	
1	2011 Piv Socket	
1	2007 Bot Piv	
1	2002 Hanger	
1	37 Knob	
1	1712 Wrench	
1/2	1808 Aligner	

Qty	Part #		
1	200 Track		
2	2010 Pivot Lock		
2	2001 Pivot		
2	2011 Piv Socket		
2	2007 Bot Piv		
2	2002 Hanger		
2	37 Knob		

1712 Wrench 1808 Aligner

4 Door Components



Oil Rubbed Bron

13/8", 13/4", and 21/4" Side Mount Hardware Available for a \$9.68 adder for 2 door sets and \$19.36 for 4 door sets to Bulk Pricing

4 Door Hardware Set Shown Below



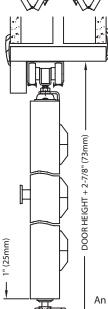
200FD

A premium commercial bifold hardware set for 12"-48" panels up to 9'0" high. Heavy duty I-beam track with positive pivot lock, top hung, four wheel (1" dia.) ball bearing hangers, heavy duty bottom pivot, floor bracket with screw adjusting bottom pivot socket. Plated steel parts. Hinges not included, order #2003 Hinges separately.

100FD Top Mounted Bifold Hardware for 1" to 13/4" Thick Panels to 75 lbs.







Item No.	Opening Size	Lbs/Case Qty	Pkg. List	Bulk List
100FD362	36" 2 Door	15/5	\$61.36	\$51.43
100FD484	48" 4 Door	25/5	\$107.18	\$94.48
100FD604	60" 4 Door	26/5	\$112.14	\$98.06
100FD724	72″4 Door	27/5	\$117.31	\$101.75
100FD964	96" 4 Door	21/3	\$129.02	\$111.07

2 Door Components

4 Door Components

Bulk 25 per Case

	•		•
Qty	Part #	Qty	Part #
1	100 Track	1	100 Track
1	1155 Track Stop	2	1155 Track Stop
1	107 Piv-Set	2	107 Piv-Set
1	1011 Piv Socket	2	1011 Piv Socket
1	1706 Bot Piv	2	1706 Bot Piv
3	1606 Hinges	6	1606 Hinges
1	33 Knob	2	33 Knob
1	1125 Hanger	2	1125 Hanger
1	1712 Wrench	1	1712 Wrench
1/2	1808 Aligner	1	1808 Aligner

An excellent commercial bifold hardware set for 12"-24" panels up to 9' high weighing 75 lbs. each. Convex rail aluminum track with positive pivot lock, top hung, three wheel (1" dia.) ball bearing hangers, non-mortise lift off hinges. Floor bracket has a screw adjusting bottom pivot socket. Brass-tone steel parts.

100FD


















4 Door Hardware Set Shown

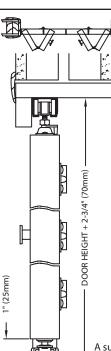


11FD Top Mounted Bifold Hardware for 3/4" to 13/4" Thick Panels to 50 lbs.





ORDERING DATA



Item No.	Opening Size	Lbs/Case Qty	Pkg. List	Bulk List
111FD362	36"2 Door	11/5	\$43.09	\$33.61
111FD484	48"4 Door	18/5	\$72.54	\$60.56
111FD604	60"4 Door	19/5	\$76.85	\$63.53
111FD724	72″4 Door	20/5	\$80.80	\$66.15
111FD964	96" 4 Door	16/3	\$91.84	\$72.09

111FD964	96" 4 Door	16/3	\$91.84	\$72.09
111FD724	72″4 Door	20/5	\$80.80	\$66.15
111FD604	60"4 Door	19/5	\$76.85	\$63.53
111FD484	48"4 Door	18/5	\$72.54	\$60.56
111FD362	36"2 Door	11/5	\$43.09	\$33.61

2 Door Components **4 Door Components** Bulk 25 per Case

Qty	Part #	Qty	Part #
1	111 Track	1	111 Track
1	1155 Track Stop	2	1155 Track Sto
1	118 Piv-Set	2	118 Piv-Set
1	1711 Jamb Brkt	2	1711 Jamb Br
1	1707 Bot Piv	2	1707 Bot Piv
3	1703 Hinges	6	1703 Hinge
1	33 Knob	2	33 Knob
1	1020 Hanger	2	1020 Hange
1	1712 Wrench	1	1712 Wrencl
1/2	1808 Aligner	1	1808 Aligne



111FD



3/4", 11/4", and 13/4" Side Mount Hardware Available for a \$12.14 adder for 2 door sets and \$24.28 for 4 door sets to Bulk Pricing

70A Top Mounted Bifold Hardware

for ¾" to 1¾"Thick Panels to 40 lbs.

Qty

1

1

1

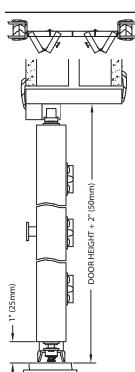
1 3

1





ORDERING DATA



Item No.	Opening Size	Lbs/Case Qty	Pkg. List	Bulk List
170A243H	24" 2 Door	9/5	\$28.70	\$20.90
170A303H	30" 2 Door	10/5	\$30.57	\$21.80
170A363H	36" 2 Door	11/5	\$30.92	\$22.68
170A486H	48" 4 Door	17/5	\$50.80	\$39.76
170A606H	60" 4 Door	18/5	\$52.90	\$41.69
170A726H	72″4 Door	20/5	\$55.69	\$43.59
170A966H	96" 4 Door	23/5	\$61.48	\$49.79

2 Door Components	4 D
-------------------	-----

Part #	Qty	Part #
170A Track	1	170A Track
1710 Pivot Lock	2	1710 Pivot Lock
1713 Snubber	2	1701 Top Pivot
1701 Top Pivot	2	1713 Snubber
1711 Jamb Brkt	2	1711 Jamb Brk
1707 Bot Piv	2	1707 Bot Piv
1703 Hinges	6	1703 Hinges
33 Knob	2	33 Knob
1705 Top Guide	2	1705 Top Guide
1712 Wrench	1	1712 Wrench

oor Components Bulk 25 per Case



A premium residential bifold hardware set. Top hung hardware allows doors to hang naturally. Automatic top of the door spacing eliminates gaps. Smooth nonbinding operation. Heavy duty aluminum track with positive pivot lock. Surface mounted pivots and guides (no hole drilling). Four way adjustable jamb bracket, shock absorbing "breathing" hinges self locate and automatically align to door. Brasstone steel parts.

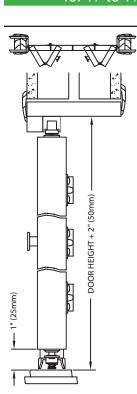


4 Door Hardware Set Shown









Item No.	Opening Size	Lbs/Case Qty	Pkg. List	Bulk List
1700243H	24" 2 Door	9/5	\$24.51	\$20.02
1700303H	30" 2 Door	10/5	\$25.66	\$20.86
1700363H	36" 2 Door	11/5	\$27.06	\$21.69
1700486H	48" 4 Door	17/5	\$46.25	\$38.42
1700606H	60" 4 Door	18/5	\$48.56	\$40.17
1700726H	72″4 Door	20/5	\$51.52	\$41.89
1700966H	96" 4 Door	23/5	\$57.56	\$46.63

2 Door Components

Part # 1700 Track

1710 Pivot Lock

1713 Snubber

1701 Top Pivot 1711 Jamb Brkt

1707 Bot Piv

1703 Hinges

33 Knob 1705 Top Guide 1712 Wrench

Qty

1

1

1

3

1

4 Door Components Bulk 25 per Case

	-
Qty	Part #
1	1700 Track
2	1710 Pivot Lock
2	1713 Snubber
2	1701 Top Pivot
2	1711 Jamb Brkt
2	1707 Bot Piv
6	1703 Hinges
2	33 Knob
2	1705 Top Guide
1	1712 Wrench
1	1808 Aligner





Same features as the 170A, but with woodtone steel track.

Also available with white track. (Bulk Only)



also available in white and brown.

ORDERING DATA

Specify	Opening Size	Lbs./Case Qty	Pkg. List	Bulk List
	24" 2 Door	(Bulk o	only	\$24.74
	30" 2 Door	packed	packed 25 \$2	
1734=¾″	36" 2 Door	per carton)		\$26.52
1718=1%"	48"4 Door	\$48.02		\$48.02
1738=1¾"	60"4 Door	(Bulk only \$49.95		\$49.95
	72"4 Door	packed 25		\$51.85
	96" 4 Door	per car	ton)	\$58.05

be adjusted if opening is slightly out of square. Top

pivot and guide must be kept parallel with track. Track

1770 Side Mount Bifold Hardware for ³/₄"Thick Panels to 40 lbs.

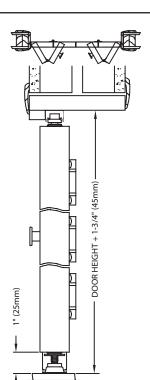


Same features as 1718/1734/1738 but for $\frac{3}{4}$ " doors only. Plates are $\frac{1}{4}$ " longer than 1718/1734/1738 plates. Track also available in white and brown.

Item No.	Opening Size	Lbs./Case Qty	Pkg. List	Bulk List
1770243H	24" 2 Door	(Bulk c	only	\$27.21
1770303H	30" 2 Door	packed	d 25	\$28.11
1770363H	36" 2 Door	per carton) \$28		\$28.99
1770486H	48" 4 Door	\$52.7		\$52.79
1770606H	60" 4 Door	(Bulk only \$		\$54.72
1770726H	72" 4 Door	packed 25		\$56.62
1770966H	96" 4 Door	per carton) \$6		\$62.82







Item No.	Opening Size	Lbs./Case Qty	Pkg. List	Bulk List
1825243H	24" 2 Door	(Bulk o	nly	\$16.62
1825303H	30" 2 Door	packed	25	\$17.26
1825323H	32" 2 Door	per cart	per carton) \$	
1825363H	36" 2 Door	8/5	\$24.63	\$17.86
1825486H	48" 4 Door	12/5	\$41.90	\$32.67
1825606H	60" 4 Door	13/5	\$43.88	\$34.03
1825726H	72" 4 Door	15/5	\$46.49	\$35.41
1825966H	96" 4 Door	17/5	\$54.14	\$39.44




2 Door Components

Qty	Part #
1	1825 Track
1	1810 Pivot
1	1713 Snubber
1	1811 Jamb Brkt
1	1807 Bot Piv
3	1805 Hinges
1	33 Knob
2	1801 Top Guide
1	1712 Wrench

4 Door Components

1 2 doi componento		
Qty	Part #	
1	1825 Track	
2	1810 Pivot Lock	
2	1713 Snubber	
2	1811 Jamb Brkt	
2	1807 Bot Piv	
6	1805 Hinges	
2	33 Knob	
4	1801 Top Guide	
1	1712 Wrench	
1	1808 Aligner	

4 Door Hardware Set Shown



1825

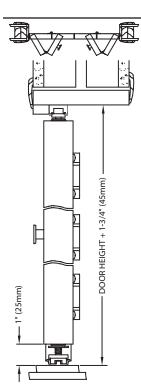
Low profile woodtone steel track. Pivots and guides have a needle bearing surface to minimize friction. Jamb bracket has an adjustable bottom pivot bearing socket. Hinges are self locating and automatically align to door. Brass-tone steel parts.

1838 Tap-In Bifold Hardware (3/8" pin) for 11/8" to 13/4" Thick Panels to 30 lbs.





ORDERING DATA



Item No.	Opening Size	Lbs./Case Qty	Pkg. List	Bulk List
1838243H	24" 2 Door	(Bulk o	nly	\$14.81
1838303H	30" 2 Door	packed	25	\$15.44
1838323H	32" 2 Door	per cart	per carton)	
1838363H	36" 2 Door			\$16.04
1838486H	48" 4 Door	(Bulk only		\$29.19
1838606H	60" 4 Door	packed 25		\$30.39
1838726H	72" 4 Door	per carton)		\$31.62
1838966H	96" 4 Door			\$37.05



Door Components 4 Door

2 Door Components		
Qty	Part #	
1	1825 Track	
1	1810 Pivot	
1	1812 Snubber	
1	1861 Jamb Brkt	
1	1837 Bot Piv	
3	1805 Hinges	
1	37 Knob	
2	1831 Top Guide	
1	1712 Wrench	

4 Door Components

Qty	Part #
1	1825 Track
2	1810 Pivot
1	1814 Snubber
2	1861 Jamb Brkt
2	1837 Bot Piv
6	1805 Hinges
2	37 Knob
4	1831 Top Guide
1	1712 Wrench
1	1808 Aligner

4 Door Hardware Set Shown

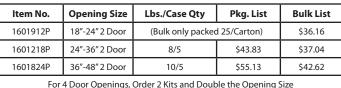


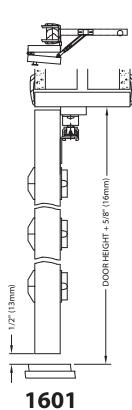
1838

Low profile white steel track. Pivots and guides have a needle bearing surface to minimize friction. Jamb bracket has positive positioning bottom pivot bearing socket. Hinges are self locating and automatically align to door. Brass-tone steel parts.









Р	36"-48" 2 Door	10/5	\$55.13		
For 4 Door Openings, Order 2 Kits and Double the Opening					

Package Components

- destage components				
Qty	Part #			
1	1601 Control Arm			
1	1513 Bumper			
1/2	1808 Aligner			
3	1605 Hinge/ Woodtone			
3	1703 Hinges			
1	33 Knob			









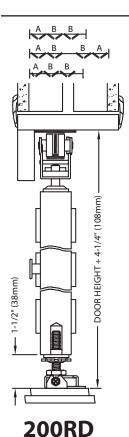
Unique bifold provides full jamb to jamb access. Doors fold 180 degrees and lay flat against the wall. No top track. Comes with woodtone, non-mortise, lift off, jamb hinges (mortised hinges can be used at jamb). Woodtone Control Arm, brass-tone steel parts. White, non-mortise, lift off, jamb hinges are available in bulk.

200RD Multi Folding Hardware for 1%" to 1¾"Thick Panels to 75 lbs.





ORDERING DATA



Specify	Description	Lbs./Case Qty	Pkg. List
200	Track Only	See Page 30 For Pri	cing and Sizes
2015BS-A	Basic Set (1st Pair of Doors)	3/1	\$64.96
2002PLBG	Add-On Set B (2nd and 3rd Pair)	28/25	\$27.32
2003 Hinge (Pair)	3.5"X3.5" Mortised Hinges	9/10 Pair	\$14.43/Pair

2002PLBG Set B Components 2015BS-A Components

<u>'</u>		
Qty	Part #	
1	2001 Top Pivot	
1	2010 Pivot Lock	
1	2002 Door Guide	
1	2007 Bottom Pivot	
1	2011 Pivot Bracket	
1 37 Knob		
1 1712 Wrench		
Hinges Not Included Buy		

Mortised Hinges Separately

Qty	Part #	
1	2002 Door Guide	
Hinges Not Included Buy Mortised Hinges Separately		





2015BS-A Components



2002PLBG Set B Components

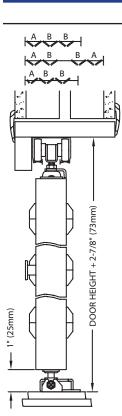


Hardware for panels 12"-36" up to 9'0" high. Heavy duty I-beam track with positive pivot-lock, top hung, four wheel (1" dia.) ball bearing hangers, heavy duty bottom pivot, floor bracket with screw adjusting bottom pivot socket. Plated steel parts.

(Maximum: Six panels each way.) 2003 Hinges must be ordered separately.







Specify	Description	Lbs./Case Qty	Pkg. List
100	Track Only	See Page 30 For Pricing and Sizes	
1015BS-A	Basic Set (1st Pair of Doors)	1.5/1	\$45.95
1030AOSB	Add-On Set B (2nd and 3rd Pair)	1.4/1	\$45.78

1015BS-A Components

	'
Qty	Part #
1	1001 Top Pivot
1	1010 Pivot Lock
1 1125 Door Guide	
1	1706 Bottom Pivot
1	1011 Pivot Bracket
3	1606 Hinges
1	1155 Track Stop
1 33 Knob	
1	1712 Wrench

1030AOSB Components

Qty	Part #	
1 1125 Door Guide		
6 1606 Hinges		
1	33 Knob	
1 1712 Wrench		



1015BS-A Components



1030AOSB Components



100RD

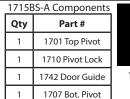
non-mortise lift off hinges. Floor bracket has a screw for adjusting bottom pivot socket. Brasstone steel parts.

Hardware for panels 12"-24" up to 9'0" high. Convex rail aluminum track with positive pivot lock, top hung, three wheel (1" dia.) ball bearing hangers,

(Maximum: Six panels each way.)

1700RD Multi Folding Hardware For 34" to 136" Panels to 15 lbs.

ORDERING DATA



1711 Piv. Bracket 3 1606 Hinges 1713 Track Stop 33 Knob 1712 Wrench

1/25AOSB Component		
Qty Part #		
6	1606 Hinges	
1 1742 Door Gu		
1	33 Knob	



1715BS-A Components

1725AOSB Components



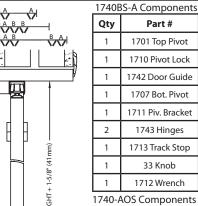
Hardware for panels 9" to 18" up to 6'8" high. Aluminum track with positive pivot lock, top hung, surface mounted pivots/hangers, four way adjustable jamb bracket, four wheel (7/16" dia.) hanger, non-mortise lift off hinges. Brass-tone steel parts. (Maximum: Six panels each way.)

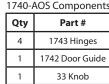
	·	· · · · · · · · · · · · · · · · · · ·	
Specify	Description	Lbs./Case Qty	Pkg. List
170A	Track Only	See Page 30 For Pri	cing and Sizes
1715BS-A	Basic Set (1st Pair of Doors)	1/1	\$36.32
1725AOSB	Add-On Set B (2nd and 3rd Pair)	1.2/1	\$38.84

1740 Shutter Hardware

For $\frac{3}{4}$ " to $1\frac{1}{8}$ " Panels to 15 lbs.

ORDERING DATA





1740-AOS Components





1740-AOS Components



Hardware for panels 9" to 18" up to 6'8" high. Aluminum track with positive pivot lock, top hung, surface mounted pivots/hangers, four way adjustable jamb bracket, four wheel (7/16" dia.) hanger, non-mortise lift off hinges. Brass-tone steel parts. (Maximum: Six panels each way.)

Specify	Description	Lbs./Case Qty	Pkg. List
170A	Track Only	See Page 30 For Pricing and Size	
1740BS-A	Basic Set (1st Pair of Doors)	5.5/10	\$18.15
1740-AOS	Add-On Set B (2nd and 3rd Pair)	2.4/10	\$14.62

1" (25mm)

1700RD

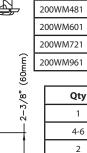
2/8"

1740RD










5/8" (16mm)

.080

(2mm)

Item No.	Max Door Size	Lbs./Case Qty	Pkg Price	BulkPrice
200WM481	One 2'0" Door	7/1	\$208.27	\$192.38
200WM601	One 2'6" Door	8/1	\$216.29	\$200.31
200WM721	One 3'0" Door	9/1	\$244.40	\$226.34
200WM961	One 4'0" Door	11/1	\$284.23	\$261.74







Bronze and Satin Anodized Fascia Available



Max Door Size

2055 Trk Stops



3/32"Wrench

2009 Wood \$36.35/set

Fascia Clip Set





200W*048 One 4'0" Fascia 5/1 \$93.37 200W*060 One 5'0" Fascia 6/1 \$107.18 200W*072 One 6'0" Fascia 7/1 \$121.38 \$155.85 200W*096 One 8'0" Fascia 9/1

*Add "S" to Item # for Satin, "B" for Bronze

SC Price

prices

HD Price

200WM

1-3/8" (35mm) DOOR

5/8"

A unique surface mounted hardware set for open pocket doors. Use to slide door along the wall rather than in the wall. Features a heavy duty I-beam track, extruded aluminum wall mounting brackets to anchor the track to the wall studs, four wheel (1" dia.), smooth operating, ball bearing hangers, and two different guides to stabilize the door. Plated steel parts. Tracks available up to 192".

BulkPrice

Pkg Price

2610F Wall Mounted Fascia Track and Hardware

Item No.

Item No.







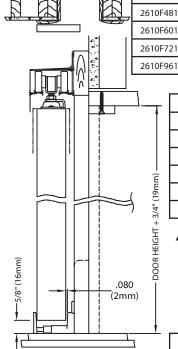
ORDERING DATA Lbs./Case Qty

21/4

25/4

30/4

42/5



2610F

\$067-Close/Open Compatible

2610F Set Components		
Qty	Part #	
1	2610F Track	
2	1120 Hangers	
2	1155 Trk Stops	
1	12 Guide	
2	2680 End Caps	
1	1712 Wrench	

Max Door Size

One 2'0" Door

One 2'6" Door

One 3'0" Door

One 4'0" Door

\$64.62 \$59.25 \$78.80 \$149.6 \$75.96 \$69.57 \$89.77 \$160.58 \$85.03 \$78.40 \$98.87 \$168.57 \$107.12 \$191.60 \$96.78 \$120.79 Bulk 10 per **HD** and Soft Close Case 1 per Case

A unique surface mounted hardware set for open pocket doors. Use to slide a door along the wall rather than in the wall. Aluminum track with convex rails, jump proof three wheel (1" dia.) hangers assure a smooth quiet operation. Also includes a wall-mounted door guide. Brass-tone steel parts. Single Pack Heavy Duty (HD) version includes the #1125 hanger for doors up to 200 lbs.



2610F Hardware Set



	THE STATE OF THE S	COLORGO SANCESCO ESCADA LO E RESIDENCIA CARACTE	a nacronius con		
Item No.	Max Door Size	Lbs./Case Qty	Pkg Price	BulkPrice	SC Price
2610F48B	One 2'0" Door	5/1	\$120.40	\$101.46	\$182.96
2610F60B	One 2'6" Door	6/1	\$141.87	\$121.05	\$202.70
2610F72B	One 3'0" Door	7/1	\$151.87	\$130.43	\$210.77
2610F96B	One 4'0" Door	9/1	\$196.61	\$170.59	\$253.07



DOOR HEIGHT + 6-1/8" (156mm)

1-1/2" (38mm)-

1-1/2"

2000

DOOR HEIGHT + 2-3/4 (70mm)



ORDERING DATA

For 2 x 4 construction. Aluminum "I" Beam track, smooth quiet operation, rust resistant all steel split studs, jump proof 4 wheel ball bearing (1" dia.) hangers, self-adjusting anchors, 2'6" and 3'0" headers marked to to smaller door sizes. Plated steel parts. comes with the 2041 hidden guide set.



flaar		
floor o cut	202668PF	For
. Now	203068PF	For
	204068PF	For
10	*205068PF*	For
	202670PF	For
	203070PF	For
	204070PF	For
	205070PF	For
da.	202680PF	For
	203080PF	For
	204080PF	For
	205080PF	For
	202690PF	For
	203090PF	For

Accessories				
2050PLBG	Converging Door Kit	10/10	\$16.98	
1574PLBG	4" Steel Stud Wall Adapter Kit	10/10	\$8.72	
2027SD-1	2000 Hardware Bag	25/68	\$64.64	

2000 Series Pocket Door Frame Prices

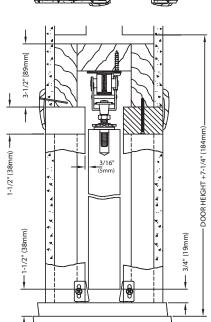
Item No.	Max Door Size	lbs/Case	Price
	Frames for 80" Tall Doors		
202668PF	For Doors up to 30" wide x 80" tall	42/1	\$276.67
203068PF	For Doors up to 36" wide x 80" tall	44/1	\$287.84
204068PF	For Doors up to 48" wide x 80" tall	63/1	\$369.52
205068PF	For Doors up to 60" wide x 80" tall	81/1	\$443.34
	Frames for 84" Tall Doors		
202670PF	For Doors up to 30" wide x 84" tall	43/1	\$289.30
203070PF	For Doors up to 36" wide x 84" tall	45/1	\$303.66
204070PF	For Doors up to 48" wide x 84" tall	65/1	\$387.56
205070PF	For Doors up to 60" wide x 84" tall	83/1	\$474.22
	Frames for 96" Tall Doors		
202680PF	For Doors up to 30" wide x 96" tall	47/1	\$316.72
203080PF	For Doors up to 36" wide x 96" tall	49/1	\$329.89
204080PF	For Doors up to 48" wide x 96" tall	70/1	\$422.56
205080PF	For Doors up to 60" wide x 96" tall	90/1	\$514.57
	Frames for 108" Tall Doors		
202690PF	For Doors up to 30" wide x 108" tall	50/1	\$345.58
203090PF	For Doors up to 36" wide x 108" tall	52/1	\$360.92
204090PF	For Doors up to 48" wide x 108" tall	75/1	\$463.18
205090PF	For Doors up to 60" wide x 108" tall	97/1	\$557.61

2060 Commercial Grade Pocket Door Frame for 11/8" to 21/4" Thick Doors to 400 lbs. (2" x 6" Stud Wall)



ORDERING DATA

For 2 x 6 Construction. Heavy duty pocket door frame featuring heavy gauge all steel split studs for maximum wall rigidity. New all steel split stud design makes a pocket door wall sheeted with standard wall board material comparable in stiffness to standard non pocket door stud walls and eliminates warpage. The 2060 is packaged for easy transport and fast installation in standard 2 X 6 timber or steel framed stud walls. Versatile frames can be adapted for use in thicker walls, block walls and cut down to accept any smaller door size. Now comes with the 2041 hidden guide set.





Accessories 2060 2050PLBG Converging Door Kit 10/10 \$16.98 2076PLBG 6" Steel Stud Wall Adapter Kit 10/10 \$11.61 2027SD-1 2060 Hardware Bag 25/68 \$64.64

2060 Series Pocket Door Frame Prices

Note: Frames marked with an * will ship FREIGHT COLLECT if not shipped with a stock order of more than \$1,900 LIST.

Item No.	Max Door Size	lbs/Case	Price
	Frames for 80" Tall Doors		
20602668	For Doors up to 30" wide x 80" tall	52/1	\$355.63
20603068	For Doors up to 36" wide x 80" tall	55/1	\$373.21
20604068	For Doors up to 48" wide x 80" tall	78/1	\$500.24
20605068	For Doors up to 60" wide x 80" tall	99/1	\$620.91
	Frames for 84" Tall Doors		
20602670	For Doors up to 30" wide x 84" tall	53/1	\$370.57
20603070	For Doors up to 36" wide x 84" tall	56/1	\$388.15
20604070	For Doors up to 48" wide x 84" tall	80/1	\$510.19
20605070	For Doors up to 60" wide x 84" tall	102/1	\$634.17
	Frames for 96" Tall Doors		
20602680	For Doors up to 30" wide x 96" tall	58/1	\$390.76
20603080	For Doors up to 36" wide x 96" tall	61/1	\$408.34
20604080	For Doors up to 48" wide x 96" tall	87/1	\$548.72
20605080	For Doors up to 60" wide x 96" tall	111/1	\$674.36
	Frames for 108" Tall Doors		
20602690	For Doors up to 30" wide x 108" tall	62/1	\$416.91
20603090	For Doors up to 36" wide x 108" tall	65/1	\$433.15
20604090	For Doors up to 48" wide x 108" tall	94/1	\$580.02
20605090	For Doors up to 60" wide x 108" tall	120/1	\$714.33

DOOR HEIGHT + 4" (102mm)





ORDERING DATA

For 2 x 4 Construction. Removable aluminum track with convex rails for smooth quiet operation, rust resistant steel reinforced wood split studs, jump proof three wheel (1" dia.) hangers, self adjusting floor anchors, 2'6" and 3'0" headers marked to cut to smaller door sizes. Brass-tone steel parts. All frames for doors up to 134".

1500 Series Pocket Door Frame Prices

Item No.	Max Door Size	lbs/Case	Price	
Frames	for 80" Tall Doors up to 200 lbs. (Uses 1125 l	Ball Bearing Ha	ınger)	
152068HD	For Doors up to 24" wide x 80" tall x 1¾"	28/1	\$156.85	
152468HD	For Doors up to 28" wide x 80" tall x 1¾"	29/1	\$161.42	
152668HD	For Doors up to 30" wide x 80" tall x 1¾"	30/1	\$164.02	
152868HD	For Doors up to 32" wide x 80" tall x 1¾"	30/1	\$165.90	
153068HD	For Doors up to 36" wide x 80" tall x 1¾"	30/1	\$173.28	
153668HD	For Doors up to 42" wide x 80" tall x 1¾"	40/1	\$261.23	
154068HD	For Doors up to 48" wide x 80" tall x 1¾"	42/1	\$250.36	
Frames	for 84" Tall Doors up to 200 lbs. (Uses 1125 l	Ball Bearing Ha	ınger)	
152070HD	For Doors up to 24" wide x 84" tall x 1¾"	32/1	\$161.85	
152470HD	For Doors up to 28" wide x 84" tall x 1¾"	34/1	\$166.56	
152670HD	For Doors up to 30" wide x 84" tall x 134"	35/1	\$169.24	
152870HD	For Doors up to 32" wide x 84" tall x 134"	37/1	\$171.17	
153070HD	For Doors up to 36" wide x 84" tall x 1¾"	39/1	\$175.92	
153670HD	For Doors up to 42" wide x 84" tall x 134"	43/1	\$283.14	
154070HD	For Doors up to 48" wide x 84" tall x 134"	50/1	\$291.51	
Frames	for 96" Tall Doors up to 200 lbs. (Uses 1125 l	Ball Bearing Ha	ınger)	
152080HD	For Doors up to 24" wide x 96" tall x 1¾"	35/1	\$186.36	
152480HD	For Doors up to 28" wide x 96" tall x 1¾"	39/1	\$191.76	
152680HD	For Doors up to 30" wide x 96" tall x 1¾"	40/1	\$192.24	
152880HD	For Doors up to 32" wide x 96" tall x 134"	41/1	\$194.26	
153080HD	For Doors up to 36" wide x 96" tall x 1¾"	43/1	\$201.48	
153680HD	For Doors up to 42" wide x 96" tall x 1¾"	44/1	\$315.95	
154080HD	For Doors up to 48" wide x 96" tall x 134"	50/1	\$325.17	





1500HD

FINISH FLOOR

3/4" (19mm)

(35mm)

-3/8"

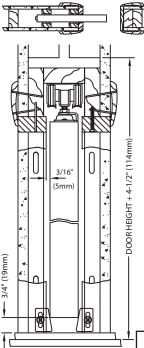
DOOR HEIGHT + 1-5/8" (41mm)

Item No.	lbs/Case	Price		
Accessories				
10312705	Replacement Ball Bearing Hardware Kit	16/25	\$23.94	
1555PPK3	Converging Door Kit	6/10	\$9.60	
2041PLBG	Hidden Guide Set	1.7/10	\$8.93	
1574PLBG	4" Steel Stud Wall Adapter Kit	10/10	\$8.72	
	All Steel Uprights			
Please Note: 3	'6" and 4'0" Frames have 1 extra pair of uprig	hts.		
1568STUP	80" Upright Pair with 1%" Floor Bracket	72/6	\$43.78	
1570STUP	84" Upright Pair with 1%" Floor Bracket	75/6	\$47.85	
1580STUP	96" Upright Pair with 1%" Floor Bracket	86/6	\$56.48	
	Hangers			
1125	Ball-Bearing Hanger, max weight 200 lbs.	23/50	\$11.31	
1060	Single Soft Close Hanger	1/1	\$46.55	
1060SOFT	Soft Close Hanger and 1125 Hanger	6.7/5	\$61.22	
1121	Hanger Plate w/ screws	9/100	\$1.89	



ишишиши





1500SC

For 2 x 4 Construction. Same features as the 1500 Series frame, but it includes two 1060 soft close assemblies to enable both soft close and soft open along with the smooth rolling of ball-bearing hangers. Now come standard with the new All-Steel Studs. More rigid and works for 1¾" thick doors right out of the box. No Adapter



-[Item No.	Description	lbs/Case	Price
Accessories				
	1555PPK3	Converging Door Kit	6/10	\$9.60
	2041PLBG	Hidden Guide Set	1.7/10	\$8.93
ĺ	1574PLBG	4" Steel Stud Adapter Kit	10/10	\$8.72

1500 Series Pocket Door Frame Prices

Item No.	Max Door Size	lbs/Case	Price
	Frames for 80" Tall Doors and up to	1¾"Thick	
152468SC	For Doors up to 28" wide x 80" tall	30/1	\$236.69
152668SC	For Doors up to 30" wide x 80" tall	30/1	\$239.59
152868SC	For Doors up to 32" wide x 80" tall	30/1	\$241.67
153068SC	For Doors up to 36" wide x 80" tall	30/1	\$251.05
153668SC	For Doors up to 42" wide x 80" tall	40/1	\$329.58
154068SC	For Doors up to 48" wide x 80" tall	42/1	\$340.97
	Frames for 84" Tall Doors up to 13	4"Thick	
152470SC	For Doors up to 28" wide x 84" tall	34/1	\$241.75
152670SC	For Doors up to 30" wide x 84" tall	35/1	\$244.64
152870SC	For Doors up to 32" wide x 84" tall	37/1	\$246.72
153070SC	For Doors up to 36" wide x 84" tall	39/1	\$251.86
153670SC	For Doors up to 42" wide x 84" tall	43/1	\$356.05
154070SC	For Doors up to 48" wide x 84" tall	50/1	\$364.65
	Frames for 96" Tall Doors up to 13	4" Thick	
152480SC	For Doors up to 28" wide x 96" tall	39/1	\$265.45
152680SC	For Doors up to 30" wide x 96" tall	40/1	\$265.87
152880SC	For Doors up to 32" wide x 96" tall	41/1	\$267.96
153080SC	For Doors up to 36" wide x 96" tall	43/1	\$273.09
153680SC	For Doors up to 42" wide x 96" tall	44/1	\$388.39
154080SC	For Doors up to 48" wide x 96" tall	50/1	\$398.24

1060 Soft Close Assembly



ORDERING DATA



- Make your sliding doors Soft Close quietly and securely.
- Doors up to 200 lbs(91kg) are smoothly braked and pulled into the closed position.
- Use with new or existing Johnson Hardware Sliding and Pocket Door Hardware. Any sliding door track profile that uses the 1120/1125 hanger can utilize the 1060 Soft Close. Works with the following Hardware Series: 138F, 134F, 100PD, 100SD, 2610F, 1500, 1560, 1562, 2710
- Holds door securely in place, closed or open.
- Prevents door slamming or pinched fingers between door and jamb.
- Use 1 1060SOFT Set per door for "soft-close" OR "soft-open" when you are converting a setup previously using our 1120 standard bearing hangers. Use 1 1060 when converting a setup previously using our 1125 ball-bearing hangers. Minimum 24" (609mm) wide doors.
 - Use 2 1060's per door for "soft-close" AND "soft-open". Pocket Doors Minimum 28" (711mm) wide doors. Bypass and Wall-Mount Minimum 24" (609mm) wide doors.





For 2 x 6 Construction. Removable aluminum track with convex rails, rust resistant steel reinforced wood split studs, jump proof three wheel (1" dia.) ball bearing hangers, self-adjusting floor anchors, headers marked to cut to smaller door sizes. Brass-tone steel parts.





1560 Series Pocket Door Frame Prices

Item No.	Max Door Size	lbs/Case	Price			
	Frames for 80" Tall Doors					
15602668	For Doors up to 30" wide x 80" tall	31/1	\$207.39			
15603068	For Doors up to 36" wide x 80" tall	33/1	\$214.85			
15604068	For Doors up to 48" wide x 80" tall	58/1	\$327.29			
	Frames for 84" Tall Doors					
15602670	For Doors up to 30" wide x 84" tall	38/1	\$229.52			
15603070	For Doors up to 36" wide x 84" tall	40/1	\$238.98			
15604070	For Doors up to 48" wide x 84" tall	61/1	\$345.71			
	Frames for 96" Tall Doors					
15602680	For Doors up to 30" wide x 96" tall	41/1	\$249.82			
15603080	For Doors up to 36" wide x 96" tall	43/1	\$259.65			
15604080	For Doors up to 48" wide x 96" tall	66/1	\$388.02			
	Accessory					
1555PPK3	Converging Door Kit	6/10	\$9.60			
2041PLBG	Hidden Guide Set	1.7/10	\$8.93			
1576PLBG	6" Steel Stud Wall Adapter Kit	10/10	\$8.77			

1562 Commercial Grade Bypass Pocket Door Frame for 1¾"Thick Doors to 200 lbs. (2" x 6" Stud Wall)



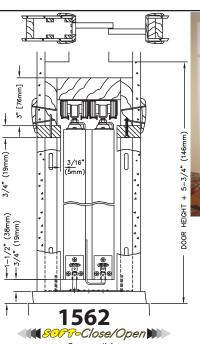


ORDERING DATA

1562 Series Pocket Door Frame Prices

Note: Frames marked with an * will ship <u>FREIGHT COLLECT</u> if not shipped with a stock order of more than \$1,900 LIST.

	Item No.	Max Door Size	lbs/Case	Price
7		Frames for 80" Tall Doors		
	15621668	Doors up to 18" x 80" For 36" Opening	46/1	\$306.23
	15622068	Doors up to 24" x 80" For 48" Opening	50/1	\$329.74
	15622668	Doors up to 30" x 80" For 60" Opening	56/1	\$384.66
	*15623068	Doors up to 36" x 80" For 72" Opening	63/1	\$431.24
		Frames for 84" Tall Doors		
	15621670	Doors up to 18" x 84" For 36" Opening	47/1	\$347.59
	15622070	Doors up to 24" x 84" For 48" Opening	51/1	\$373.05
27	15622670	Doors up to 30" x 84" For 60" Opening	57/1	\$421.42
114	*15623070	Doors up to 36" x 84" For 72" Opening	64/1	\$471.92
	Frames for 96" Tall Doors			
	15621680	Doors up to 18" x 96" For 36" Opening	50/1	\$359.87
	15622080	Doors up to 24" x 96" For 48" Opening	54/1	\$385.33
	15622680	Doors up to 30" x 96" For 60" Opening	61/1	\$433.69
an l	*15623080	Doors up to 36" x 96" For 72" Opening	67/1	\$484.20
		Accessory		
signed	1556PLBG	Converging Door Kit	6/10	\$8.64
r or	1576PLBG	6" Steel Stud Wall Adapter Kit	10/10	\$8.77



3/16" (5mm)

1560

SOFT-Close/Open Compatible

3/4" (19mm)

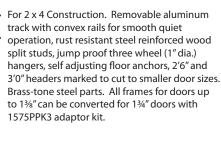


Compatible

For 2 x 6 Construction. The 1562 Series Bypass Pocket Door Frame is designed to carry 2 bypassing doors up to 200 lbs. each in a standard 2 x 6 timber or steel framed stud wall. The 1562 allows architects and designers to specify large room dividing openings with minimum wall usage. The 1562 Frame Kit is factory configured to accept many standard door sizes and packaged for easy transport and fast installation in either bypass pocket door or converging bypass pocket door applications. This frame utilizes the 100PD Hardware Series and no bottom track is needed.









1500PF Series Pocket Door Frame Prices

Item No.	Max Door Size	lbs/Case	Price			
	Frames for 80" Tall Doors up to 80 lbs.					
152068PF	For Doors up to 24" wide x 80" tall x 13%"	28/1	\$150.56			
152468PF	For Doors up to 28" wide x 80" tall x 13%"	29/1	\$154.62			
152668PF	For Doors up to 30" wide x 80" tall x 13%"	30/1	\$157.15			
152868PF	For Doors up to 32" wide x 80" tall x 13%"	30/1	\$158.60			
153068PF	For Doors up to 36" wide x 80" tall x 1¾"	30/1	\$163.09			
	Accessories					
1500PPK3	Hardware Replacement Set (80 lbs.)	5/10	\$17.55			
1555PPK3	Converging Door Kit	6/10	\$9.60			
1575PPK3	1-3/4" Door Adapter Kit	4/10	\$7.81			
1125PLB2	Pair of Hangers for 200 lbs. Doors	5/10	\$22.75			
2041PLBG	Hidden Guide Set	1.7/10	\$8.93			
1120	Standard Hanger, max weight 125 lbs	13/50	\$5.85			
1121	Hanger Plate w/ screws	9/100	\$1.89			
1060	Single Soft Close Hanger	1/1	\$46.55			
1060SOFT	Soft Close Hanger and 1125 Hanger	6.7/5	\$61.22			





2511 Commercial Grade Pocket Door Frame for ¾" to 1¾"Thick Doors (1¾" with 1575 Adaptor Kit) to 80 lbs. (150 lbs. with 1025 Hanger)



ORDERING DATA

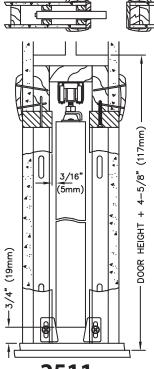
For 2 x 4 Construction. Removable aluminum track with convex rails for smooth quiet operation, rust resistant steel reinforced wood split studs, jump proof three wheel (¾" dia.) hangers, self adjusting floor anchors, 2'6" and 3'0" headers marked to cut to smaller door sizes. Brass-tone steel parts. All frames for doors up to 1¾" can be converted for 1¾" doors with 1575PPK3 adaptor kit. Very similar to 1500 Series Frame, but with smaller diameter hanger.



2511 Series Pocket Door Frame Prices

Item No. Max Door Size		lbs/Case	Price				
	Frames for 80" Tall Doors up to 80 lbs.						
25112668	For Doors up to 30" wide x 80" tall x 1%"	27/1	\$150.55				
25113068	For Doors up to 36" wide x 80" tall x 1%"	29/1	\$155.28				
Frames	for 80" Tall Doors up to 150 lbs. (Uses 1025	Ball Bearing H	anger)				
252668HD For Doors up to 30" wide x 80" tall x 1%"		27/1	\$162.88				
253068HD For Doors up to 36" wide x 80" tall x 1%"		29/1	\$168.29				
Accessories							
2511PPK3 Hardware Replacement Set (80 lbs.)		4/10	\$15.27				
1555PPK3 Converging Door Kit		6/10	\$9.60				
1575PPK3 1-3/4" Door Adapter Kit		4/10	\$7.81				
1025PLB2 Pair of Hangers for 150 lbs. Doors		4/10	\$19.49				
2041PLBG Hidden Guide Set		1.7/10	\$8.93				





(5mm)

1500PF

←3/4" (19mm)

2511





A "pre-assembled" pocket door frame with 10 horizontal members for 2" x 4" construction. Removable aluminum track with convex rails, jump proof three wheel (1" dia.) hangers. Brasstone steel parts. Optional hanger #1125 available for doors to 200 lbs.

Note: Minimum of 40 Frames on any one order, and they will ship <u>FREIGHT COLLECT</u> if not shipped with a stock order of more than \$7,900 LIST.



Item No.	n No. Description		Price
Accessories			
1500PPK3	Hardware Kit (125 lbs.)	5/10	\$17.55
1555PPK3	Converging Door Kit	6/10	\$9.60

2710 Series Pocket Door Frame Prices

2/10 Series Pocket Door Frame Prices					
Item No.	Max Door Size	lbs/Case	Price		
Frames for 80" Tall Doors up to 125 lbs.					
27102068	For Doors up to 24" wide x 80" tall x 13%"	23/1	\$165.05		
27102468	For Doors up to 28" wide x 80" tall x 13%"	26/1	\$173.97		
27102668	For Doors up to 30" wide x 80" tall x 13%"	27/1	\$178.56		
27102868	For Doors up to 32" wide x 80" tall x 1%"	28/1	\$188.09		
27103068	For Doors up to 36" wide x 80" tall x 1%"	31/1	\$190.18		
Frames	for 80" Tall Doors up to 200 lbs. (Uses 1125	Ball Bearing F	langer)		
27H02068	For Doors up to 24" wide x 80" tall x 1%"	23/1	\$176.95		
27H02468	For Doors up to 28" wide x 80" tall x 13%"	26/1	\$188.17		
27H02668	For Doors up to 30" wide x 80" tall x 13%"	27/1	\$192.94		
27H02868	For Doors up to 32" wide x 80" tall x 1%"	28/1	\$205.35		
27H03068	For Doors up to 36" wide x 80" tall x 1%"	31/1	\$209.54		
Frames	for 84" Tall Doors up to 200 lbs. (Uses 1125	Ball Bearing F	langer)		
27102070	For Doors up to 24" wide x 84" tall x 1%"	30/1	\$185.14		
27102470	For Doors up to 28" wide x 84" tall x 1%"	33/1	\$196.62		
27102670	For Doors up to 30" wide x 84" tall x 1%"	34/1	\$201.50		
27102870	For Doors up to 32" wide x 84" tall x 1%"	38/1	\$214.19		
27103070	For Doors up to 36" wide x 84" tall x 1%"	39/1	\$218.49		
Frames	for 96" Tall Doors up to 200 lbs. (Uses 1125	Ball Bearing F	langer)		
27102080	For Doors up to 24" wide x 96" tall x 1%"	38/1	\$231.75		
27102480	For Doors up to 28" wide x 96" tall x 1%"	42/1	\$245.48		
27102680	For Doors up to 30" wide x 96" tall x 1%"	43/1	\$251.42		
27102880	For Doors up to 32" wide x 96" tall x 1%"	47/1	\$267.08		
27103080	For Doors up to 36" wide x 96" tall x 1%"	48/1	\$271.74		
		1			

2711 Fabricated Pocket Door Frame for ¾" to 1¾"Thick Doors to 80 lbs. (150 lbs. with 1025 Hanger)

DOOR HEIGHT + 4-1/2" (114mm

3/16" (5mm)

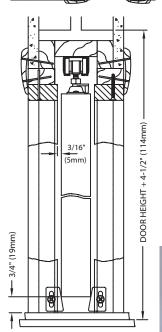
2710SOFF-Close/Open
Compatible





ORDERING DATA

A "pre-assembled" pocket door frame with 10 horizontal members for 2" x 4" construction. Removable aluminum track with convex rails, jump proof three wheel (¾" dia.) hangers. Brasstone steel parts. Optional hanger #1025 available for doors to 150 lbs.



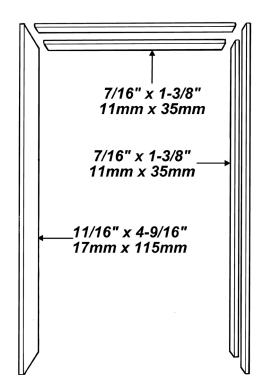
2711



2711 Series Pocket Door Frame Prices

Note: Minimum of 40 Frames on any one order, and they will ship <u>FREIGHT COLLECT</u> if not shipped with a stock order of more than \$7,900 LIST.

Item No.	Max Door Size	lbs/Case	Price			
	Frames for 80" Tall Doors up to 80 lbs.					
27112068	For Doors up to 24" wide x 80" tall x 13/8"	23/1	\$157.89			
27112468	For Doors up to 28" wide x 80" tall x 13/8"	26/1	\$166.01			
27112668	For Doors up to 30" wide x 80" tall x 13/8"	27/1	\$170.25			
27112868	For Doors up to 32" wide x 80" tall x 13%"	28/1	\$179.27			
27113068	For Doors up to 36" wide x 80" tall x 13/8"	31/1	\$182.90			
Frames	Frames for 80" Tall Doors up to 150 lbs. (Uses 1025 Ball Bearing Hanger)					
27H12068	For Doors up to 24" wide x 80" tall x 13/8"	23/1	\$169.85			
27H12468	For Doors up to 28" wide x 80" tall x 13/8"	For Doors up to 28" wide x 80" tall x 1%" 26/1 \$				
27H12668	For Doors up to 30" wide x 80" tall x 1¾" 27/1 \$18		\$184.69			
27H12868	For Doors up to 32" wide x 80" tall x 13%"	28/1	\$196.65			
27H13068	For Doors up to 36" wide x 80" tall x 13/8"	31/1	\$200.05			
	Accessories					
2511PPK3	Replacement Hardware Kit (80 lbs.)	3/10	\$15.27			
1555PPK3	Converging Door Kit	6/10	\$9.60			



Item No.	Max Door Size	LBS/Case	Price
15103068	3′0″ x 6′8″	20/3	\$58.46
15113068	3′0″ x 6′8″	20/3	\$101.73

A fast, convenient method of finishing a Pocket Door Installation. Just cut to length and install. No ripping of special thickness stock. Presanded so finishing is a snap.

Package includes 5 boards. Two split header boards, two split jamb boards, and a strike jamb board. (Since a wide variety of casings are available, they are not included)

Jambs can be cut down for smaller sized doors.

Cannot be used with the 2000 Series Frame..



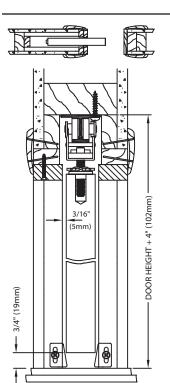
1510/1511

200PD Commercial Grade Pocket Door Hardware for a 1%" or Thicker Door to 400 lbs.





ORDERING DATA



200PD

The state of the s				ı
Item No.	Max Door Size	Lbs./Case	Pkg. Price	Bulk Price
200481DR	One 2'0" Door	Bulk Only/		\$102.42
200601DR	One 2'6" Door	5/Carton		\$110.35
200721DR	One 3'0" Door	7/1	\$130.39	\$117.73
200961DR	One 4'0" Door	9/1 \$148.43		\$134.48
_				Bulk 5/Carton

200PD Components

Qty	Part #
1	200 Track
2	2020 Hangers
1	1550 Guides
1	1513 Bumper

A deluxe commercial grade hardware set. Can be used for pocket doors or in combination with itself to make special installations of sliding doors. Heavy duty I-beam aluminum track. Four wheel (1" dia.) ball bearing hangers. Plated steel parts. Tracks can be cut down for smaller applications.



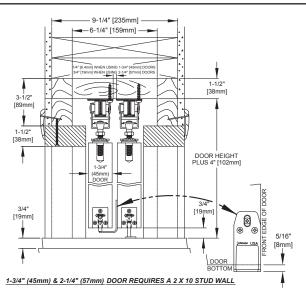


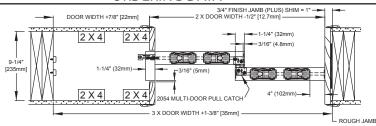


Add 25% for less than full carton quantities.









Item No.	Max Door Size	Lbs./Case	Pkg. Price	Bulk Price
20BP0722	Two 2'0" Doors 1¾" Thick	Bulk	Only	\$258.30
20BP0723	Two 2'0" Doors 2¼" Thick	5/Ca	rton	\$258.30
20BP0962	Two 2'8" Doors 1¾" Thick	Bulk	Only	\$291.80
20BP0963	Two 2'8" Doors 21/4" Thick	5/Carton		\$291.80
20BP1062	Two 3'0" Doors 1¾" Thick	Bulk Only		\$329.86
20BP1063	Two 3'0" Doors 2¼" Thick	5/Carton		\$329.86
20BP1442	Two 4'0" Doors 1¾" Thick	Bulk Only		\$361.72
20BP1443	Two 4'0" Doors 21/4" Thick	5/Ca	rton	\$361.72

200BP

An extra heavy duty bypass commercial pocket door hardware set. This set can carry heavy duty solid core doors up to 400 lbs each. No bottom track required. It utilizes trackless quide posts that allow the doors to quide each other. The tracks are precision extruded heavy gauge aluminum I-beam track that will not allow the wheels to "jump" the track. It utilizes fully adjustable/removable door hangers for precision fit and finish. The wheels themselves have smooth rolling nylon exteriors with individually caged ball-bearings around the axle. This is quite simply our best line of hardware that we make.

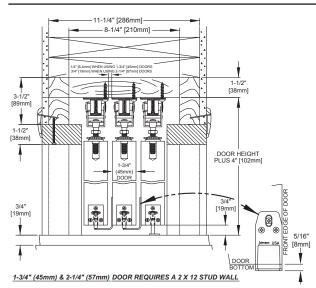
For converging doors, 2 doors going right and 2 doors going left, meeting in the middle, just order two hardware sets. One for each side.

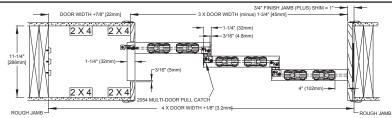


200MP Commercial Grade Multi-Pass Pocket Door Hardware for 13/4" or 21/4" Doors to 400 lbs./each



ORDERING DATA





Item No.	Max Door Size	Lbs./Case	Pkg. Price	Bulk Price
20MP0962	Three 2'0" Doors 1¾"Thick	Bulk	Only	\$438.56
20MP0963	Three 2'0" Doors 21/4" Thick	5/Ca	rton	\$438.56
20MP1202	Three 2'6" Doors 1¾"Thick	Bulk	Only	\$495.68
20MP1203	Three 2'6" Doors 21/4" Thick	5/Carton		\$495.68
20MP1442	Three 3'0" Doors 1¾"Thick	Bulk Only		\$543.44
20MP1443	Three 3'0" Doors 21/4" Thick	5/Carton		\$543.44
20MP1922	Three 4'0" Doors 1¾"Thick	Bulk Only		\$645.08
20MP1923	Three 4'0" Doors 2¼" Thick	5/Carton		\$645.08

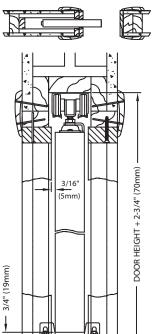
200MP

An extra heavy duty multi-pass commercial pocket door hardware set. Similar to the 200BP, but with enough hardware to carry three doors. This can carry heavy duty solid core doors up to 400 lbs each. No bottom track required. It utilizes trackless quide posts allowing the doors to guide each other. The tracks are precision extruded heavy gauge aluminum I-beam track that will not allow the wheels to "jump" the track. It utilizes fully adjustable/ removable door hangers for precision fit and finish. The wheels themselves have smooth rolling nylon exteriors with individually caged ball-bearings around the axle. This is quite simply our best line of hardware that we make.

For converging doors, 3 doors going right and 3 doors going left, meeting in the middle, just order two hardware sets One for each side.







Item No.	Max Door Size	Lbs./Case	Pkg. Price	Bulk Price	HD Price
100481DR	One 2'0" Door	12/5	\$39.38	\$28.86	\$58.19
100601DR	One 2'6" Door	14/5	\$43.59	\$32.44	\$61.95
100721DR	One 3'0" Door	16/5	\$46.97	\$36.13	\$67.97
100961DR	One 4'0" Door	20/5	\$56.45	\$45.45	\$79.94

100PD Components

Qty	Part #
1	100 Track
2	1120 Hangers
1	1550 Guides
1	1513 Bumper
1	1712 Wrench

Can be used for pocket doors or in combination with itself to make special installations of sliding doors. Aluminum track with convex rails, jump proof three wheel (1" dia.) hangers assure a smooth, quiet operation. Brass-tone steel parts. Tracks can be cut down for smaller applications.

HD kit comes with 1125 ball bearing hangers and rated for 200 lbs.

Bulk 25/Carton

HD 1/Carton

100PD Hardware Set



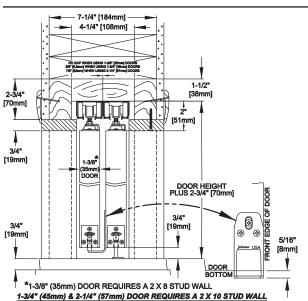


100PD

8097-Close/Open

ORDERING DATA

100BP Commercial Grade Bypass Pocket Door Hardware for 13/8", 13/4", or 21/4" Doors to 200 lbs./each



3/4" FINISH JAMB (PLUS) SHIM = 1" 2 X DOOR WIDTH -1/2" [12.7mm] DOOR WIDTH +7/8" [22n 2 X 4 2 X 4 2054 MULTI-DOOR PULL CATCH 3 X DOOR WIDTH +1-3/8" [35n

Item No.	Max Door Size	Lbs./Case	Pkg. Price	Bulk Price
10BP0721	Two 2'0" Doors 1%" Thick	Bulk	Bulk Only	
10BP0722	Two 2'0" Doors 1¾"Thick	25/C	arton	\$122.93
10BP0961	Two 2'8" Doors 1%" Thick	Bulk Only		\$141.57
10BP0962	Two 2'8" Doors 1¾" Thick	25/Carton		\$141.57
10BP1061	Two 3'0" Doors 1%" Thick	Bulk Only		\$163.99
10BP1062	Two 3'0" Doors 1¾" Thick	25/Carton		\$163.99
10BP1441	Two 4'0" Doors 1%" Thick	Bulk Only		\$188.07
10BP1442	Two 4'0" Doors 1¾"Thick	25/C	arton	\$188.07

Sets for 2¼"Thick Doors Also Available

100BP



Compatible

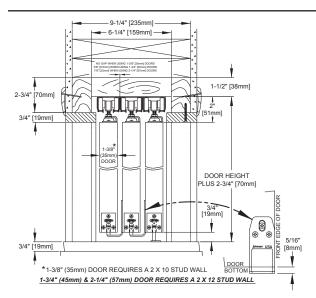
A commercial grade bypass pocket door hardware set that can carry heavy doors up to 200 lbs. per door. No bottom track required. It utilizes trackless guide posts allowing the doors to guide each other. The set includes precision extruded aluminum "Jump Proof" box tracks. They use fully adjustable and removable door hangers for precision fit and finish. The hangers utilize three wheel, nylon encapsulated ball bearing hangers for a quiet and smooth roll.

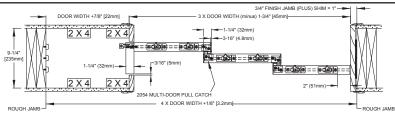
For converging doors, 2 doors going right and 2 doors going left, meeting in the middle, just order two hardware sets. One for each side.











Item No.	Max Door Size	Lbs./Case	Pkg. Price	Bulk Price
10MP0961	Three 2'0" Doors 1%" Thick	Bulk	Only	\$216.26
10MP0962	Three 2'0" Doors 1¾"Thick	25/Carton		\$216.26
10MP1201	Three 2'6" Doors 1%" Thick	Bulk Only		\$255.53
10MP1202	Three 2'6" Doors 1¾"Thick	25/Carton		\$255.53
10MP1441	Three 3'0" Doors 1%"Thick	Bulk Only		\$286.01
10MP1442	Three 3'0" Doors 1¾"Thick	25/Carton		\$286.01
10MP1921	Three 4'0" Doors 1%"Thick	Bulk Only		\$347.75
10MP1922	Three 4'0" Doors 1¾"Thick	25/Carton		\$347.75

Sets for 21/4" Thick Doors Also Available

100MP



Compatible

A commercial grade multi pass pocket door hardware set that can carry heavy doors up to 200 lbs. per door. No bottom track required. It utilizes trackless quide posts allowing the doors to quide each other. The set includes precision extruded aluminum "Jump Proof" box tracks. They use fully adjustable and removable door hangers for precision fit and finish. The hangers utilize three wheel, nylon encapsulated ball bearing hangers for a quiet and

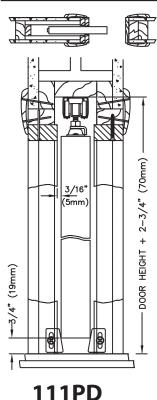
For converging doors, 3 doors going right and 3 doors going left, meeting in the middle, just order two hardware sets. One for each side.



111PD Commercial Grade Pocket Door Hardware

for a 3/4" or Thicker Door to 80 lbs. (150 lbs. with 1025 Hangers)

ORDERING DATA



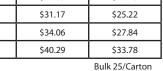
Item No.	Max Door Size	Lbs./Case	Pkg. Price	Bulk Price
111481DR	One 2'0" Door	8/5	\$27.83	\$22.25
111601DR	One 2'6" Door	9/5	\$31.17	\$25.22
111721DR	One 3'0" Door	10/5	\$34.06	\$27.84
111961DR	One 4'0" Door	12/5	\$40.29	\$33.78

111PD Components

<u>'</u>				
Qty	Part #			
1	111 Track			
2	1020 Hangers			
1	1550 Guides			
1	1513 Bumper			
1	1712 Wrench			

Can be used for pocket doors or in combination with itself to make special installations of sliding doors. Aluminum track with convex rails, jump proof three wheel (¾" dia.) hangers assure a smooth, quiet operation. Brass-tone steel parts. Tracks can be cut down for smaller

Optional Hanger #1025 available for doors up to 150 lbs.-Add \$9.78 (Bulk



111PD Hardware Set

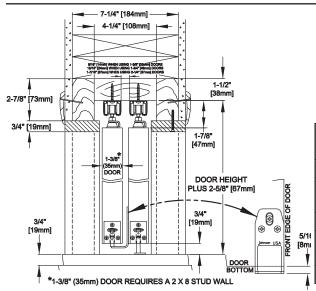


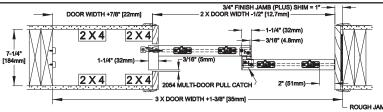












Item No.	Max Door Size	Lbs./Case	Pkg. Price	Bulk Price
11BP0721	Two 2'0" Doors 1%" Thick	Bulk	Only	\$102.98
11BP0722	Two 2'0" Doors 1¾" Thick	25/C	arton	\$102.98
11BP0961	Two 2'8" Doors 1%" Thick	Bulk Only		\$114.86
11BP0962	Two 2'8" Doors 1¾" Thick	25/Carton		\$114.86
11BP1061	Two 3'0" Doors 1%" Thick	Bulk Only		\$131.90
11BP1062	Two 3'0" Doors 1¾" Thick	25/Carton		\$131.90
11BP1441	Two 4'0" Doors 1%" Thick	Bulk Only		\$158.24
11BP1442	Two 4'0" Doors 1¾"Thick	25/Carton		\$158.24

111BP

A commercial grade bypass pocket door hardware set that can carry heavy doors up to 150 lbs. per door. No bottom track required. It utilizes trackless guide posts allowing the doors to guide each other. The set includes precision extruded aluminum "Jump Proof" box tracks. They use fully adjustable and removable door hangers for precision fit and finish. The hangers utilize three wheel, nylon encapsulated ball bearing hangers for a quiet and smooth roll. Similar to the 100 Series, but with ¾" dia wheels instead of 1" dia wheels.

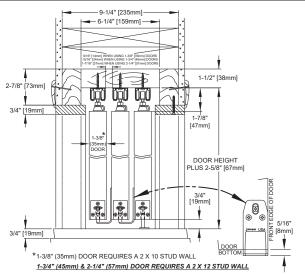
For converging doors, 2 doors going right and 2 doors going left, meeting in the middle, just order two hardware sets. One for each side.



111MP Commercial Grade Multi Pass Pocket Door Hardware for 13/8", 13/4", or 21/4" Doors to 150 lbs./each



ORDERING DATA



		3/4" FINISH JAME	S (PLUS) SHIM = 1"
DC	OOR WIDTH +7/8" [22mm]	3 X DOOR WIDTH (minus) 1-3/4" [45mm]—	<u></u>
9-1/4* [235mm]	2 X 4 2 X 4 2 X 4 2 X 4 2 X 4 2 X 4 2 X 4 2 X 4 2 X 4 2 X 4 2 X 4 2 X 4 2 X 4 2 X 4 2 X 5 5 6 5 6 6 7 6 7 6 7 6 7 6 7 6 7 6 7 6		2" (51mm) — ROUGH JAMB

Item No.	Max Door Size	Lbs./Case	Pkg. Price	Bulk Price
11MP0961	Three 2'0" Doors 1%" Thick	Bulk Only		\$176.11
11MP0962	Three 2'0" Doors 1¾"Thick	25/Carton		\$176.11
11MP1201	Three 2'6" Doors 1%" Thick	Bulk Only		\$217.09
11MP1202	Three 2'6" Doors 1¾"Thick	25/Carton		\$217.09
11MP1441	Three 3'0" Doors 1%" Thick	Bulk Only		\$241.18
11MP1442	Three 3'0" Doors 1¾"Thick	25/Carton		\$241.18
11MP1921	Three 4'0" Doors 1%" Thick	Bulk Only		\$284.98
11MP1922	Three 4'0" Doors 1¾"Thick	25/Carton		\$284.98

^{***}Sets for 21/4" Thick Doors Also Available***

111MP

A commercial grade multi pass pocket door hardware set that can carry heavy doors up to 150 lbs. per door. No bottom track required. It utilizes trackless guide posts allowing the doors to guide each other. The set includes precision extruded aluminum "Jump Proof" box tracks. They use fully adjustable and removable door hangers for precision fit and finish. The hangers utilize three wheel, nylon encapsulated ball bearing hangers for a quiet and smooth roll. Similar to the 100 Series, but with ¾" dia wheels instead of 1" dia wheels.

For converging doors, 3 doors going right and 3 doors going left, meeting in the middle, just order two hardware sets. One for each side.









1521/1534



For Converging Doors Use One Privacy Lock, One Dummy Pull, and Two Edge Pulls

Description **Door Thickness** LBS/Case **Pkg Price Bulk Price** Item No. Color 15213PK1 Privacy Lock US3/Brt. Brass 2.5/5 \$30.46 \$27.71 US15/Sat. Nic. 13/8" \$31.17 152115P1 Privacy Lock 2.5/5 \$28.42 1521-BLK Privacy Lock Black 13/8" 12.5/25 \$26.18 21-3PPK2 **Dummy Pull** US3/Brt. Brass 13/8" 2.6/10 \$10.20 \$9.44 21-15PK2 Dummy Pull US15/Sat. Nic. 13/8" 2.6/10 \$10.41 \$9.44 121BLK **Dummy Pull** 13/8" 5/25 \$8.25 1534-3P1 Privacy Lock US3/Brt. Brass 13/4" 1/1 \$38.72 \$32.96 US15/Sat. Nic. 1¾″ 1/1 \$38.17 \$33.73 153415P1 Privacy Lock 1534-BLK Privacy Lock 13/4" 2.4/5 \$32.11 134US3 **Dummy Pull** US3/Brt. Brass 1¾" 3/10 \$11.21 134US15 **Dummy Pull** US15/Sat. Nic. 13/4" 3/10 \$11.21 Dummy Pull 134BLK Black 1¾" 5/25 \$10.02 150-3PK1 Edge Pull US3/Brt. Brass Universal 2/10 \$7.21 \$4.59 150-15P1 Edge Pull US15/Sat. Nic. Universal 2/10 \$7.19 \$4.57

21-PPK/134 "Suncrest" Dummy Pull

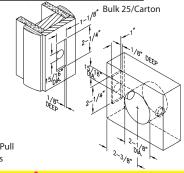
US3-Bright Brass

US15-Satin Nickel





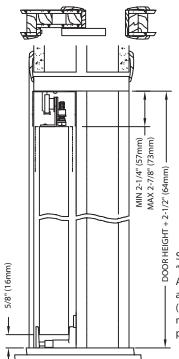




2800F Double Fascia Open Pocket Door Hardware for a 1%" to 134" Thick Door to 75 lbs.



ORDERING DATA



Space saving, header mounted	ed
"Open Pocket Door" hardwar	e set.
Aluminum double fascia trac	k with
a single convex rail, twin whe	eel
(%" dia.) ball bearing hangers	, wall
mount guide. Brass-tone ste	el
parts.	

Item No.	Max Door Size	Lbs./Case	Pkg. Price	Bulk Price
2800F481	One 2'0" Door	Bulk Only-20/Case		\$45.02
2800F601	One 2'6" Door	Bulk Only-20/Case		\$50.71
2800F721	One 3'0" Door	4/1	\$70.94	\$55.83
2800F961	One 4'0" Door	5/1	\$84.15	\$67.89

2800F Components

Qty	Part #			
1 2800F Track				
2	2815 Hangers			
1	12 Guide			
1	1513 Bumper			
1 1712 Wrench				

2800F Hardware Set

Bulk 20/Carton





2800F

Pocket Door Essentials 2041PLBG Hidden Guide

1515 Plywood Reinforcement Clips







Item No.	Lbs./Case Qty	Pkg. List	
2041PLBG	1.7/10	\$8.93	
1515-PLY	18/6	\$28.03	

The 2041 Hidden Pocket Door Guide Kit permits pocket door guiding without the use of standard 1550 visible pocket door guides. The heavy duty steel reinforced guide post is fastened to the center of the Split Stud Floor Plate just inside the pocket and rides inside a groove routed in the bottom edge of the door out of view for a clean look. 2 guide posts are included in the kit, one for sub floor and one for finished floor applications.

The 2041PLBG works with all Johnson Pocket Door Frames except 2710/2711.







Johnson

1515-PLY Pocket Door Frame Plywood Clip Set

Add Structure to <u>ANY</u> Johnson Pocket Door Frame

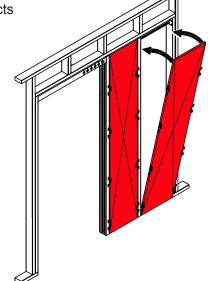
 Make Stronger Pocket Walls Supports Heavy Objects

-Tile

-Cabinets

-Towel Racks






The 1515 Clip Set is designed to add structure and increase strength of pocket door walls. 1515 clips attach 5/8" plywood panels to pocket frame structure increasing the rigidity of pocket walls when compared to a pocket wall without plywood reinforcement. Additionally, the plywood panels provide a solid surface for mounting towel racks, cabinetry etc. Plywood panels not included. Plywood panels installed flush with split studs. Drywall directly over plywood panels. The 1515-PLY now works with all Series of Johnson Hardware Pocket Door Frames

Panel Displays

USING JOHNSON 100 SERIES TRACK AND HARDWARE







Item No.	Length	Pkg/Qty	Wt/Ctn	List Price
100721DD	72"	25/Ctn	75 lbs.	\$50.73

NO MORE WRESTLING WITH LOOSE PANELS OR DOORS!

Display your doors with easy-to-construct sliding "show walls". These displays take up less floor space than the old methods of stacking or leaning doors.

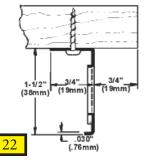
The **Door Panel Display** uses the same track and hanger system as the Johnson 1500 Pocket Door Frame and can handle 3'0" doors up to 200 lbs..

Qty	Part #
1	100-0072
2	1125 Hangers
2	10 Guide
1	1712 Wrench
2	1155 Stops



Valet Rod

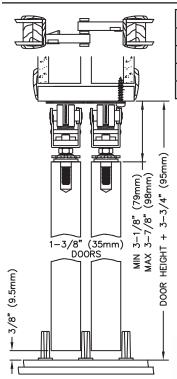




Item No.	Lbs./Case	Pkg. Price	Bulk Price
9500-096	32/20	Bulk Only	\$12.61

CARARA A real clothing organizer. Hangers are separated eliminating "hanger overlap". Wardrobes stay neat and orderly. Clothing stays fresh and unwrinkled. Deep drawn hanger slot in the gold enameled steel Valet/rod will not scratch hangers, provide strength to rod as well as the shelf above. Available bulk only in 96" (2438mm) lengths. Can be easily cut for smaller shelves. Use short lengths near washers for drip dry or wrinkle free.





200SD

Item No.	Opening Size	Lbs./Case	Pkg. Price	Bulk Price
200482DR	48"-2 Door	Bulk Only-5/Case		\$207.82
200602DR	60"-2 Door	Bulk Only-5/Case		\$223.68
200722DR	72"-2 Door	14/1 \$245.80		\$238.44
200962DR	96"-2 Door	17/1	\$280.05	\$271.94

Bulk 5/Carton

200SD 2 DR Components

Qty	Part #
2	200 Track
4	2020 Hangers
3	2031 Guides
1	2155 Door Stop
2	30US15 Pull

200SD 2 DR Hardware Set

A deluxe commercial grade hardware set. Heavy duty extruded aluminum I-beam track. Four wheel ball bearing hangers with machine turned 1" wheels. Heavy duty guide with steel reinforced nylon posts. Brass-tone steel parts. Tracks can be spaced out to accomodate non-standard door thicknesses greater than 1-1/8". Tracks can be cut down for



smaller openings.

13/8", 13/4", and 21/4" Side Mount Hardware Available for a \$10.37 adder for 2 door sets, \$13.44 for 3 door sets and \$20.74 for 4 door sets to Bulk Pricing



100SD Heavy Duty Bypass Track and Hardware for 1" or Thicker Doors to 200 lbs.



ORDERING DATA

	***************************************	40000		
l				
			MIN 1-3/4" (45mm) MAX 2-1/4" (57mm)	50mm) ——
			MIN 1-3/ MAX 2-1/	DOOR HEIGHT + 2-3/8" (60mm) –
	1-3/8" (3 DOC	ORS		OR HEIGH
3/8" (9.5mm)]	00
† 🖰	100	SD	1	i

Item No.	Opening Size	Lbs./Case	Pkg. Price	Bulk Price
100482DR	48"-2 Door	4.5/1	\$96.62	\$88.06
100602DR	60"-2 Door	5.3/1	\$106.26	\$95.22
100722DR	72″-2 Door	6/1	\$114.89	\$102.60
100962DR	96"-2 Door	7.7/1	\$134.33	\$121.24

100SD 2 Door Components

Qty	Part #
2	100 Track
4	1125 Hangers
1	101 Guide Set
1	2155 Door Stop
2	30US15 Pull
1	1712 Wrench



Bulk 25/Carton



1%" and 1%" Side Mount Hardware Available for a \$7.38 adder for 2 door sets, \$11.42 for 3 door sets and \$14.90 for 4 door sets to Bulk Pricing

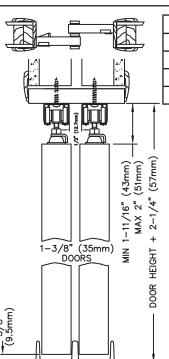
A commercial grade bypass sliding door hardware set for doors weighing up to 200 pounds each. Heavy-duty extruded aluminum box track utilizes three-wheeled ballbearing rollers (#1125) with 1" diameter machine turned wheels. The three piece guide is adjustable for different thicknesses of doors. (minimum door thickness is 1")











111SD

Item No.	Opening Size	Lbs./Case	Pkg. Price	Bulk Price
111482DR	48"-2 Door	4.7/1	\$85.01	\$72.24
111602DR	60"-2 Door	5.2/1	\$91.56	\$78.18
111722DR	72″-2 Door	5.7/1	\$97.81	\$83.42
111962DR	96"-2 Door	6.9/1	\$110.11	\$95.30

111SD 2 Door Components Qty Part # 2 111 Track 4 1025 Hangers 101 Guide Set 1 1 2155 Door Stop 30US15 Pull 2

Bulk 25/Carton



111SD Hardware Set



A commercial grade bypass sliding door hardware set for doors weighing up to 150 pounds each. Heavy-duty extruded aluminum box track utilizes three-wheeled ballbearing rollers (#1025) with 3/4" diameter machine turned wheels. The three piece guide is adjustable for different thicknesses of doors. (minimum door thickness is 3/4")

1



34", 11%" and 13%" Side Mount Hardware Available for a \$4.87 adder for 2 door sets to Bulk Pricing

134F 4 Door Components

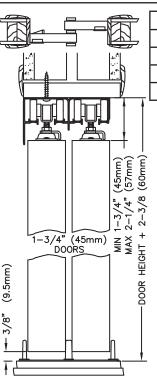
1712 Wrench

134F Heavy Duty Bypass Track and Hardware for 13/4" Doors to 125 lbs. (200 lbs. with 1125 Ball Bearing Hanger)



Bulk 10/Carton

ORDERING DATA



134F

Item No.	Opening Size	Lbs./Case	Pkg. Price	Bulk Price
134F482D	48"-2 Door	24/5	\$83.10	\$71.89
134F602D	60"-2 Door	29/5	\$93.10	\$81.38
134F722D	72″-2 Door	33/5	\$103.19	\$90.86
134F964D	96"-4 Door	30/3	\$164.10	\$144.51

134F 2 Door Components

Qty	Part #		Qty	Part #
1	134F Track		1	134F Track
4	1120 Hangers		8	1120 Hangers
1	2134 Guide Set		2	2134 Guide Set
1	2155 Door Stop		2	2155 Door Stop
2	30US15 Pull		4	30US15 Pull
1	1712 Wrench		1	1712 Wrench
	•	•	2	1155 Stop

Commercial grade track (for 13/4" thick doors) with an aluminum fascia which hides hangers from view. Three wheel (1" dia.) hangers ride on convex rails for a smooth, quiet operation. Door guide is woodtone with pivot action that align guide posts with door. Brass-tone, steel parts.

*Optional hanger #1125 available for doors to 200 lbs./each.-Add \$23.23 for 2 Door Set / Add \$46.26 for 4 Door Set (Bulk Only).



1¾" Side Mount Hardware Available for a \$30.68 adder for 2 door sets and 61.46 for 4 door sets to Bulk Pricing (200 lbs. Rating)



134F Hardware Set

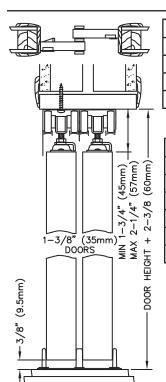




Bronze 1/Carton

13%" Side Mount Hardware Available for a \$31.36 adder for 2 door sets and \$62.83 for 4 door sets to Bulk Pricing(200 lbs. Rating)

ORDERING DATA



138F

Item No.	Opening Size	Lbs./Case	Pkg. Price	Bulk Price	Bronze Price
138F482D	48"-2 Door	22/5	\$78.24	\$67.13	\$139.91
138F602D	60"-2 Door	26/5	\$87.16	\$75.58	\$157.10
138F722D	72″-2 Door	30/5	\$96.25	\$84.01	\$169.79
138F964D	96"-4 Door	26/3	\$154.30	\$134.86	\$270.43

138F 2 Door Components

Qty	Part #
1	138F Track
4	1120 Hangers
1	2135 Guide Set
1	2155 Door Stop
2	30US15 Pull
1	1712 Wrench

138F 4 Door Components

Bulk 10/Carton

Qty	Part #	
1	138F Track	
8	1120 Hangers	
2	2135 Guide Set	
2	2155 Door Stop	
4	30US15 Pull	
1	1712 Wrench	
2	1155 Stop	
2	1133 3tob	

Commercial grade track (for 1¾" thick doors) with an aluminum fascia which hides hangers from view. Three wheel (1" dia.) hangers ride on convex rails for a smooth, quiet operation. Door guide is woodtone with pivot action that align guide posts with door. Brass-tone, steel parts.

Optional hanger #1125 available for doors to 200 lbs./each.-Add \$23.92 for 2 Door Set / Add \$47.64 for 4 Door Set (Bulk Only).



138F Hardware Set

Seff-Close/Open

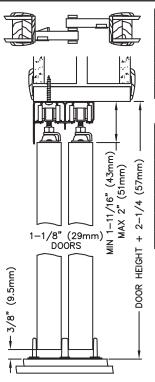
Compatible

18F Heavy Duty Bypass Track and Hardware for 1½" Doors to 80 lbs. (150 lbs. with 1025 Ball Bearing Hanger)



Bulk 10/Carton

ORDERING DATA



Item No.	Opening Size	Lbs./Case	Pkg. Price	Bulk Price
118F482D	48"-2 Door	4/1	\$70.16	\$58.56
118F602D	60"-2 Door	5/1	\$76.26	\$64.49
118F722D	72"-2 Door	6/1	\$84.45	\$72.88
118F964D	96"-4 Door	7/1	\$131.71	\$115.62

118F 2 Door Components

Qty	Part #
1	118F Track
4	1020 Hangers
1	2118 Guide Set
1	2155 Door Stop
2	30US15 Pull
1	1712 Wrench

118F 4 Door Components

Qty	Part #	
1	118F Track	
8	1020 Hangers	
2	2118 Guide Set	
2	2155 Door Stop	
4	30US15 Pull	
1	1712 Wrench	
2	1155 Stop	

Commercial grade track (for 1%" thick doors) with an aluminum fascia which hides hangers from view. Three wheel (%" dia.) hangers ride on convex rails for a smooth, quiet operation. Door guide is woodtone with pivot action that align guide posts with door. Brass-tone, steel parts.

*Optional hanger #1025 available for doors to 150 lbs./each.-Add \$16.43 for 2 Door Set / Add \$32.81 for 4 Door Set (Bulk Only).



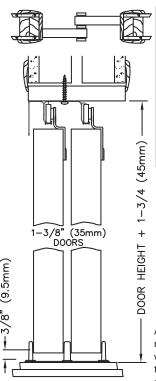
1%" Side Mount Hardware Available for a \$22.20 adder for 2 door sets and \$44.40 adder for 4 door sets to Bulk Pricing



118F Hardware Set







2200F

Item No.	Opening Size	Lbs./Case	Pkg. Price	Bulk Price
2200F481	48"-2 Door	13/5	\$31.39	\$26.73
2200F601	60"-2 Door	15/5	\$36.84	\$31.02
2200F721	72"-2 Door	16/5	\$42.29	\$35.42
2200F961	96"-4 Door	26/5	\$69.76	\$59.81
*2200F482	48"-2 Door	14/5	\$36.20	\$31.38
*2200F602	60"-2 Door	16/5	\$41.64	\$35.67
*2200F722	72″-2 Door	18/5	\$47.09	\$40.07
*2200F962	96"-4 Door	27/5	\$79.36	\$70.03

ZZUUI Z DUUI CUITIPUTIETIUS	2200F	2 Door	Components
-----------------------------	-------	--------	------------

Qty	Part #
1	2200F Track
4	2238 Hangers (2228 2 Whl)
1	2135 Guide Set
2	15US15 Pull

2200F 4 Door Components

Qty	Part #
1	2200F Track
8	2238 Hangers (2228 2 Whl)
2	2135 Guide Set
1	2255 Stop Kit
4	15US15 Pull

Bulk 25/Carton



2200F Hardware Set

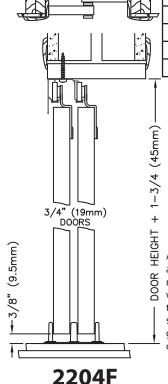


An aluminum fascia track with "Hi-Lite" design to hide blemishes that may occur. Convex track rails that provide one point contact between wheel and track. Hangers include one or two wheels (7/8" dia.) with three point locking. Hangers adjust without removing or relocating screws. Woodtone guide adjusts laterally for quick plumbing. Nylon guide posts are 1" high, guide posts swivel to allow warped doors to operate without binding. Brass-tone steel parts.

2204F Residential Grade Bypass Fascia Track and Hardware for 3/4" Doors to 50 lbs.



ORDERING DATA



Item No.	Opening Size	Lbs./Case	Pkg. Price	Bulk Price
2204F481	48"-2 Door	Bulk Only/		\$28.38
2204F601	60"-2 Door	20/Carton		\$32.15
2204F721	72″-2 Door	15/5 \$49.96		\$36.07
2204F961	96"-4 Door	22/5	\$81.48	\$61.13

Bulk 20/Carton 2204F 4 Door Components

	·		
Qty	Part #		
1	2204F Track		
4	2238 Hangers (2228 2 Whl)		
1	2175 Guide		
2	15US15 Pull		

2204F 2 Door Components

Qty	Part #
1	2204F Track
8	2238 Hangers (2228 2 Whl)
2	2175 Guide Set
1	2255 Stop Kit
4	15US15 Pull

A premium, residential bypass set for 3/4" thick doors. Uses an aluminum fascia track with "Hi-Lite" design to hide blemishes that may occur. Convex track rails that provide one point contact between wheel and track. Hangers include one or two wheels (7/8" dia.) with three point locking. Hangers adjust without removing or relocating screws. Woodtone guide adjusts laterally for quick plumbing. Nylon guide posts are 1" high, guide posts swivel to allow warped doors to operate without binding. Brass-tone steel parts.

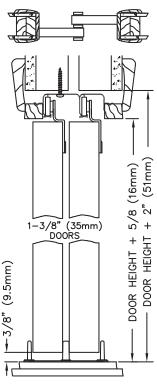


2204F Hardware Set



^{* 2} Wheel Hangers for 75 lbs. per door.





Item No.	Opening Size	Lbs./Case	Pkg. Price	Bulk Price
22224814	48"-2 Door	Bulk Only		\$42.76
22226014	60"-2 Door	10/Carton		\$50.58
22227214	72″-2 Door	Bulk Only		\$58.57
22229614	96″-4 Door	10/Carton		\$90.35
*22224824	48"-2 Door	Bulk Only		\$47.47
*22226024	60″-2 Door	10/Carton		\$55.29
*22227224	72″-2 Door	Bulk Only		\$63.28
*22229624	96"-4 Door	10/Carton		\$100.57



2222 2 Door Components

Qty	Part #
1	2222 Track
4	2238 Hangers (2228 2 Whl)
1	2135 Guide Set
2	15US15 Pull

2222 4 Door Components Bulk 10/Carton

Qty	Part #
1	2222 Track
8	2238 Hangers (2228 2 Whl)
2	2135 Guide Set
1	2255 Stop Kit
4	15US15 Pull

2222 Hardware Set



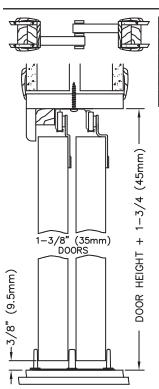
2222

Prefabricated header with aluminum track replaces the regular head jamb. Keeps the bypass doors the same trim height as swinging doors. Eliminates odd door heights. Convex track rails., 7/8" dia. wheels, adjustable hangers, adjustable guide. Brass-tone steel parts. Also available for 5\%" jambs and without wood. Contact factory.

2200 Bypass Track and Hardware for ¾" or 1¾" Doors to 50 lbs.



ORDERING DATA



2200

Item No.	Opening Size	Lbs./Case	Pkg. Price	Bulk Price
2200482D	48"-2 Door	10/5	\$25.00	\$20.08
2200602D	60"-2 Door	12/5	\$28.41	\$22.94
2200722D	72″-2 Door	13/5	\$32.00	\$25.80
2200964D	96"-4 Door	19/5	\$56.49	\$46.75

Bulk 25/Carton

2200 2 Door Components

Qty	Part #
1	2200 Track
2	2216 Hangers
2	2238 Hangers
1	2135 Guide
2	15US15 Pulls

2200 4 Door Components

Qty	Part #
1	2200 Track
4	2216 Hangers
4	2238 Hangers
2	2135 Guides
4	15US15 Pulls
1	2255 Stop Kit

Aluminum bypass track with convex track rails for quiet, smooth operation. One wheel (7/8" dia.) hangers with three point locking provide one point contact between wheel and track. One inch high woodtone adjustable door guide. Brass-tone steel parts.

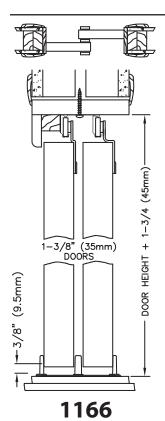


2200 Hardware Set



^{* 2} Wheel Hangers for 75 lbs. per door.





Item No.	Opening Size	Lbs./Case	Pkg. Price	Bulk Price
1166G482	48"-2 Door	13/5	\$23.18	\$19.41
1166G602	60"-2 Door	16/5	\$26.96	\$22.10
1166G722	72″-2 Door	18/5	\$30.69	\$24.81
1166G964	96"-4 Door	26/5	\$57.05	\$45.48

Bulk 25/Carton

1166 2 Door Components

Qty	Part #
1	1166 Track
2	2216 Hangers
2	2238 Hangers
1	2135 Guide
2	15US15 Pulls

1166 4 Door Components

Qty Part #	
1	1166 Track
4	2216 Hangers
4	2238 Hangers
2	2135 Guides
4	15US15 Pulls
1	2255 Stop Kit



1166 Hardware Set



An economical prefinished gold colored steel bypass track with convex track rails, which provide one point contact between wheel and track. One wheel (7/8" dia.) hangers with three point locking. One inch high woodtone adjustable door guide. Brass-tone steel parts.

Multiple-Door Sliding Door Hardware 200MD, 100MD, 111MD



Shown below are typical 3 track layouts for 1-3/8" doors. Other door thicknesses may be used. For thicker doors, the tracks must be spaced further apart and a wider header may be necessary. Also, more than 3 tracks may be used by extending the header and using other track combinations as required.







200MD Series-400 lbs. Doors

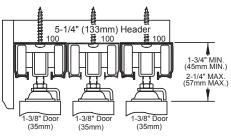
6-1/2" (165mm) Header 3-1/8" MIN. (79mm MIN.) 3-7/8" MAX. (98mm MAX.) (35mm)

6', 8', and 9' Sets Utilizing 200, 100, and 111 Hardware Sets.

200MD Series Hardware Sets- 400lbs Doors (min 1-1/8" thick)								
Set Image	Part #	Track Length	Max Door Width (ea)	Max Door Weight (ea)	Set Price			
	200M0723	70" 1829mm	24" x 3 610mm x 3	400 lbs. 182 kgs.	\$434.91			
	200M0963	94" 2438mm	32" x 3 813mm x 3	400 lbs. 182 kgs.	\$501.03			
	200M1083	106" 2692mm	36" x 3 914mm x 3	400 lbs. 182 kgs.	\$577.07			
	200M1443	142" 3657mm	48" x 3 1219mm x 3	400 lbs. 182 kgs.	\$639.60			
	Set consists o	f 3-200 tracks	s, 3-1050 botto	m tracks, 6-20	020			

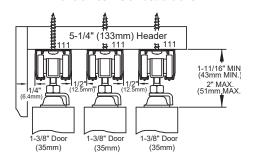
hangers, 6-1705 guides, and 2-2055 track stops.

100MD Series-200 lbs. Doors





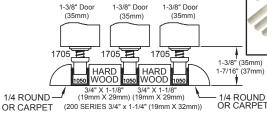
Compatible 111MD Series-150 lbs. Doors



100MD Series Hardware Sets- 200lbs Doors (min 1" thick)							
Set Image	Part #	Track Length	Max Door Width (ea)	Max Door Weight (ea)	Set Price		
	100M0723	70" 1829mm	24" x 3 610mm x 3	200 lbs. 91 kg.	\$205.76		
	100M0963	94" 2438mm	32" x 3 813mm x 3	200 lbs. 91 kg	\$242.26		
	100M1083	106" 2692mm	36" x 3 914mm x 3	200 lbs. 91 kg	\$286.04		
	100M1443	142" 3657mm	48" x 3 1219mm x 3	200 lbs. 91 kg	\$320.10		
	Set consists o	f 3-100 tracks	. 3-1050 botto	m tracks, 6-11	25		

hangers, 6-1705 guides, and 2-1155 track stops.

1050 Bottom Track- Included w/ all Sets



All nosing and hardware filler supplied by others. Surface mount shown/ Bottom channel may be recessed into floor. Spacing and dimensions will vary with other door thicknesses.

Tracks can be cut down for smaller openings.

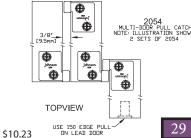


Set consists of 3-111 tracks, 3-1050 bottom tracks, 6-1025 hangers, 6-1705 guides, and 2-1155 track stops.



MULTI PULL CATCH

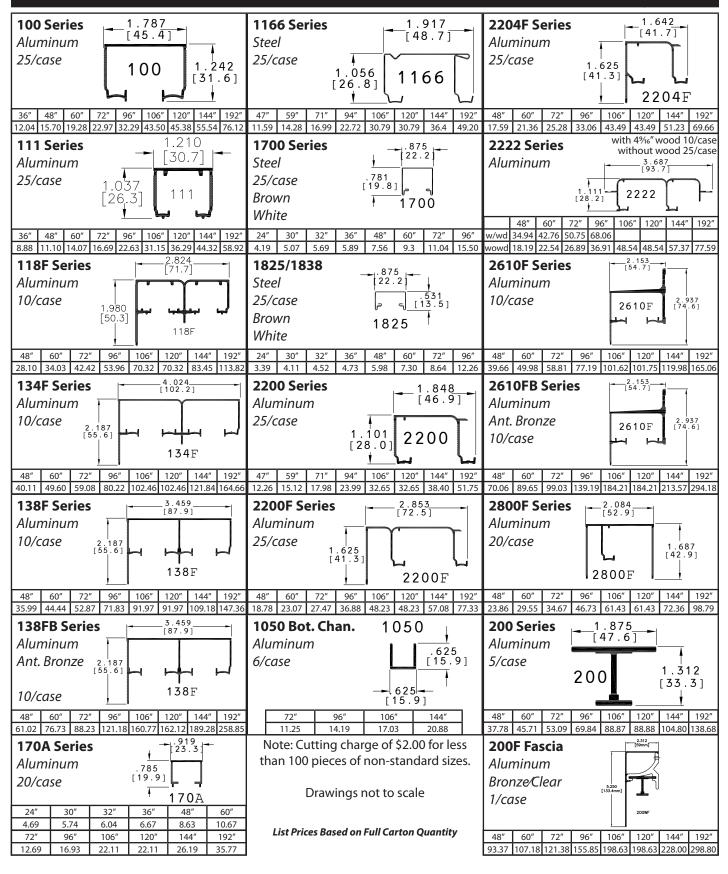
Multi Pull Catch



29

2054PI RG





MERCHANDISER CENTERS



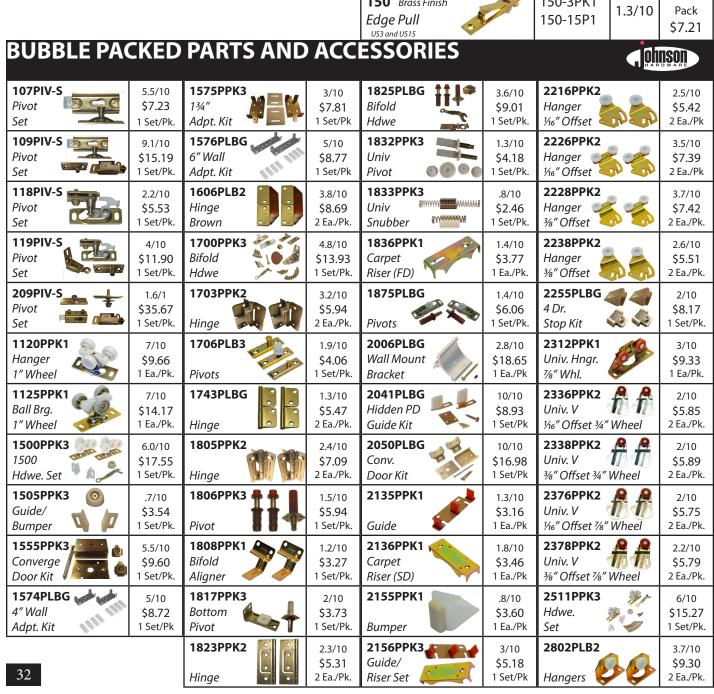






G1738 COMBINATION SLIDING-FOLDING DOOR ASSORTMENT 5-1700363H, 10-1700486H, 5-1700606H, 5-1700726H, 10-1138482D, 5-1138602D, 5-1138722D	G1738	\$1643.60
G2200F SLIDING DOOR ASSORTMENT 20-2200F481, 10-2200F601, 10-2200F721	G2200F	\$1419.10
G40 4' MODULAR COMB. SLIDING-FOLDING-POCKET-REPLACEMENT	G40	\$3337.98
ASSORTMENT (CONSISTS OF THE FOLLOWING G41 AND G42 2' MODULAR SETS)	G40MINI	\$1371.78
G41 2' COMBINATION SLIDING-FOLDING-POCKET ASSORTMENT 5-1166G482, 5-1166G602, 5-1166G722, 5-100721DR, 2-153068PF 5-1700363H, 5-1700486H, 5-1700606H, 5-1700726H	G41 G41MINI	\$1832.13 \$928.56
G42 2' ACCESSORY ASSORTMENT 5-1601218P, 5-2216PPK2, 5-2238PPK2, 5-2136PPK1, 5-1836PPK1, 10-2376PPK2, 10-2378PPK2, 10-2336PPK2, 10-2338PPK2, 10-2135PPK1, 10-1832PPK3,	G42	\$1505.85
10-1817PPK3, 10-1808PPK1, 5-1555PPK3, 5-152115P1,10-150-15P1, 5-1500PPK3, 5-1700PPK3, 10-1703PPK2, 10-1805PPK2,10-15-15PK3, 10-33PPK2, 10-2155PPK1 , 5-1575PPK3, 10-2312PPK1, 10-1833PPK3	G42MINI	\$443.22
G44 (SAME AS G40 EXCEPT W/2200 ALUMINUM TRACK)	G44 G44MINI	\$3360.88 \$1380.94
G45 (SAME AS G41 EXCEPT W/2200 ALUMINUM TRACK)	G45 G45MINI	\$1855.03 \$937.72
G60 6' MODULAR COMB. SLIDING-FOLDING-POCKET-REPLACEMENT	G60	\$5244.29
ASSORTMENT (CONSISTS OF THE FOLLOWING G61, G62, AND G63 2' MODULAR SETS)	G60MINI	\$2476.62
G61 2'COMBINATION SLIDING-FOLDING ASSORTMENT	G61	\$1961.97
10-1166G482, 5-1166G602, 5-1166G722, 5-100721DR, 5-1700363H, 5-1700486H, 5-1700606H, 5-1700726H, 4-2610F721	G61MINI	\$818.80
G62 2' ACCESSORY ASSORTMENT 5-1601218P, 5-2216PPK2, 5-2238PPK2, 5-2136PPK1, 5-1836PPK1, 10-2376PPK2,	G62	\$1431.25
10-2378PPK2, 10-2336PPK2, 10-2338PPK2, 10-2135PPK1,10-1832PPK3, 10-1817PPK3, 10-1808PPK1, 5-1700PPK3, 10-1703PPK2, 10-1805PPK2, 10-15-15PK3, 10-33PPK2, 10-2155PPK1, 10-2312PPK1, 10-1833PPK3 10-35-15PK2, 10-30-15PK2, 10-40-15PK2, 36PPK2, 10-1823PPK2, 10-21-15PK2	G62MINI	\$372.58
G63 2'POCKET DOOR FRAME AND ACCESSORY ASSORTMENT	G63	\$1851.07
2-153068SC, 2-153068PF 3-15113068, 5-1060SOFT, 10-1555PPK3, 5-152115P1, 10-150-15P1, 5-1500PPK3,	G63MINI	\$1285.20
G64 (SAME AS G60 EXCEPT W/2200 ALUMINUM TRACK)	G64	\$5276.49
G65 (SAME AS G61 EXCEPT W/2200 ALUMINUM TRACK)	G65	\$1993.97
MINI1601 FULL ACCESS FOLDING DOOR HARDWARE 10-1601218P SETS AND WORKING DISPLAY MODEL	MINI1601	\$438.30
W10 COMBINATION UNIVERSAL SLIDING/FOLDING REPL PARTS	W10	\$584.90
5-2216PPK2, 5-2238PPK2, 5-2136PPK1, 5-1836PPK1, 10-2376PPK2, 10-2378PPK2, 10-2336PPK2, 10-2338PPK2, 10-2135PPK1, 10-1832PPK3 10-1817PPK3, 10-1808PPK1, 10-2312PPK1, 10-1833PPK3	W10MINI	\$135.14
W11 UNIVERSAL SLIDING DOOR REPLACEMENT PARTS 5-2216PPK2, 5-2238PPK2, 5-2136PPK1, 5-2156PPK3, 5-2155PPK1, 5-2312PPK1 5-15-15PK3, 10-2376PPK1, 10-2378PPK1, 10-2336PPK1, 10-2338PPK1 10-2135PPK1	W11	\$445.65
W12 UNIVERSAL FOLDING DOOR REPLACEMENT PARTS 5-33PPK2, 5-1836PPK1, 10-1832PPK3, 10-1817PPK3, 10-1808PPK1, 10-1823PPK2, 10-1703PPK2, 10-1805PPK2, 10-1833PPK3	W12	\$351.55

BUBBLE PACKED PARTS AND ACCESSORIES						1SOI	
KNOBS-PULLS	PART #	Lbs./CT	LIST	KNOBS-PULLS	PART #	LBS/CT	LIST
15 3/4" Round Brass Plated Steel Pull 4 per Pack	15-3PPK3 15-15PK3	.6/10	4 per Pack \$3.75	13/8" x 3" 35 Plated Steel Pull US3/US5/US15 Bright Brass/Ant. Brass/Sat. Nickel	35-3PPK2 35-5PPK2 35-15PK2	1.4/10	2 per Pack \$6.25
21 23%" Plated Steel US3/US5/US15 Dummy Pull Bright Brass/Ant. Brass/Sat. Nickel	21-3PPK2 21-5PPK2 21-15PK2	2/10	2 per Pack \$10.20	36 1¾" Dia. Wood(Birch)	36PPK2	1.3/10	2 per Pack \$4.16
30 2½" Plated Steel US3/US5/US15 Pull Bright Brass/Ant. Brass/Sat. Nickel	30-3PPK2 30-5PPK2 30-15PK2	1.7/10	2 per Pack \$6.55	38 1½" Dia. Bright Brass Knob	38-3PPK1	1.5/10	1 per Pack \$3.64
33 1¾" Dia. Woodtone Knob Styrene	33PPK2	1.1/10	2 per Pack \$2.58	13%" x 3" 40 Plated Steel Pull US3/US15 Bright Brass/Ant. Brass/Sat. Nickel	40-3PPK2 40-15PK2	1.4/10	2 per Pack \$6.26
				Die Cast Bright 150 Brass Finish Edge Pull US3 and US15	150-3PK1 150-15P1	1.3/10	1 per Pack \$7.21



Bulk Part #	Pkg Lbs.	List Pr.	Bulk Part #	Pkg Lbs.	List Pr.	Bulk Part #	Pkg Lbs.	List Pr.
10 Guide	100 1.7	\$.531	35US5 Pull Ant. Brass	50 2.1	\$1.92	1011 Floor Bracket	25 9.0	\$5.70
11 Guide	100 1.5	\$.487	35US15 Pull Sat. Nickel	50 2.1	\$1.92	1020 Hanger ¾" Wheel	50 6.0	\$4.90
12 Guide	25 1.1	\$1.20	36 Knob Wood	100 3.6	\$.763	1021 1020/1025 Door Plate	100 4.5	\$1.54
13 Plug	100 1.0	\$.512	37 Knob White	100 3.0	\$.479	1025 Ball-Bearing 34" Wheel	50 7.0	\$9.39
15US3 34" Pull Brt. Brass	100 0.7	\$.260	38 Knob Brt. Brass	100 4.7	\$1.87	1026 ¾" door Side Mount	25 6.0	\$11.33
15US15 3/4" Pull Sat. Nickel	100 0.7	\$.267	40US3 Pull Brt. Brass	50 2.2	\$1.92	1027 1½" door Side Mount	25 6.0	\$11.33
21US3 2%" Pull Brt. Brass	25 1.4	\$2.75	40US15 Pull Sat. Nickel	50 2.2	\$1.85	1028 1%" door Side Mount	25 6.0	\$11.33
21BLK 21/8" Pull Black	25 1.4	\$2.40	101 Univ. Guide	50 2.3	\$1.43	1032 3/4" door Door Plate	25 3.8	\$3.35
21US15 21/8" Pull Sat. Nickel	25 1.4	\$2.75	150US3 Edge Pull Brt. Brass	25 2.0	\$4.59	1033 1%" door Door Plate	25 3.8	\$3.35
30US3 21/8" Pull Brt. Brass	100 5.4	\$1.82	150US15 Edge Pull Sat. Nic.	25 2.0	\$4.57	1034 1¾" door Door Plate	25 3.8	\$3.35
30BLK 21/8" Pull Black	100 5.4	\$1.21	1001 Top Pivot	25 5.0	\$2.13	1120 Hanger 1" Wheel	50 12	\$5.85
30US15 21/8" Pull Sat. Nickel	100 5.4	\$1.82	1002 1%" Door Top Pivot	25 7.5	\$4.20	1121 1120/1125 Door Plate	100 8.0	\$1.89
30WHT 2%" Pull White	100 5.4	\$1.25	1003 1¾" Door Top Pivot	25 7.5	\$4.20	1122 11/8" door Door Plate	25 7.2	\$4.38
Knob Brown	100 3.0	\$.487	1004 1¾" Door Top Pivot	25 7.5	\$4.20	1123 1¾" door Door Plate	25 7.2	\$4.38
35US3 Pull Brt. Brass	50 2.1	\$1.91	1010 Pivot Lock	25 8.0	\$4.85	1124 1¾" door Door Plate	25 7.2	\$4.38

Bulk Part #	Pkg Lbs.	List Pr.	Bulk Part #	Pkg Lbs.	List Pr.	Bulk Part #	Pkg Lbs.	List Pr.
1125 Ball-Bearing 1" Wheel	50 16	\$11.31	1705 <i>Guide</i>	100 5.5	\$1.23	1732 Bot. Guide 11/8" Doors	25 3.2	\$2.77
1126 11/2" door Side Mount	25 11	\$12.90	1706 Bot. Pivot Long	100 5.3	\$1.09	1733 Bot. Guide 1¾" Doors	25 3.4	\$2.64
1127 1¾" door Side Mount	25 11	\$12.90	1707 Bottom Pivot	100 4.8	\$.870	1741 Shutter Bracket	25 2.6	\$3.00
1128 134" door Side Mount	25 11	\$12.90	Pivot Lock	50 2.7	\$2.01	1742 Shutter Hanger	25 1.1	\$5.58
1155 Track Stop	100 3.8	\$1.46	1711 Jamb Bracket	50 8.2	\$3.20	1743 Shutter. Hinge	100 4.6	\$2.52
1461 Bottom Piv Socket	50 2.5	\$2.53	1712 Adjusting Wrench	100 2.5	\$.455	1744 ¾" High Dbl. Floor Brckt	25 8.2	\$8.59
1513 Bumper	100 1.0	\$.309	1713 Snubber	100 2.6	\$.840	1754 1¼" High Dbl. Floor Brckt	25 11	\$9.36
1550 Guide	100 2.5	\$.479	1714 11/4" Floor Bracket	25 5.5	\$4.85	1771 Top Pivot ¾" Sidemount	25 4.3	\$3.19
1602ZCWH White Drywall Hinge	50 10	\$3.00	1721 Top Pivot ¾" Doors	25 3.1	\$2.27	1773 Bot. Pivot ¾" Sidemount	25 4.2	\$3.15
1605S3WT Brown Drywall Hinge	50 10	\$4.15	Bot. Pivot 3/4" Doors	25 2.9	\$2.22	1774 Bot. Guide 34" Sidemount	25 4.6	\$3.68
1603ZCWH White Hinge	50 8.2	\$2.70	1724 Top Pivot 11/8" Doors	25 3.2	\$2.32	1775 Doorkeeper	25 1.4	\$2.75
1606S3WT Brown Hinge	50 8.2	\$3.71	1727 Bot. Pivot 11/8" Doors	25 3.0	\$2.27	1801 7/6" dia Top Pivot/Guide.	100 3.6	\$1.10
1701 Top Pivot	100 5.4	\$.902	1728 Top Pivot 1¾" Doors	25 3.3	\$2.19	1804 Floor Bracket	25 2.0	\$2.03
1703 <i>Hinge</i>	100 14	\$1.84	1730 Bot. Pivot 13%" Doors	25 3.2	\$2.14	1805 <i>Hinge</i>	100 8.5	\$1.70
1704 3/4" Floor Bracket	25 4.2	\$4.65	1731 Bot. Guide ¾" Doors	25 3.2	\$2.72	1807 %" Dia Bot. Pivot.	100 4.4	\$1.01

Bulk Part #	Pkg Lbs.	List Pr.	Bulk Part #	Pkg Lbs.	List Pr.	Bulk Part #	Pkg Lbs.	List Pr.
1808 4-Door Aligner	100 7.5	\$.907	2001 Top Pivot Bifold	25 6.0	\$5.01	2024 2¼" Side Mnt Hanger	30 25	\$30.56
1810 Pivot Socket	50 2.8	\$1.47	2002 Bifold Guide	25 23	\$26.28	2030 Heavy Duty Slender Guide	25 2.6	\$3.36
1811 Jamb Bracket	50 5.0	\$1.54	2003 Ball-Bearing Hinge (pair)	10 pr. 8.5	\$14.43	2031 Heavy Duty Single Guide	25 6.0	\$3.52
1812 Snubber 2 Door	100 1.2	\$.386	2004 1¾" Side Mnt Bifold Hanger	25 25	\$29.01	2032 Side Mount 1% DR Guide	25 4.9	\$4.52
1814 Snubber 4 Door	100 1.7	\$.472	2005 1¾" Side Mnt Bifold Hanger	25 25	\$29.01	2033 Side Mount 1¾ DR Guide	25 4.9	\$4.52
1815 <i>Hinge</i>	100 8.0	\$1.18	2007 Bot. Piv Bifold.	25 10	\$6.55	2034 <i>Guide</i> 134" Doors	25 12	\$6.16
1823 Hinge	100 9.3	\$1.56	2008 2¼" Side Mnt Bifold Hanger	25 25	\$29.01	2035 <i>Guide</i> 1%" Doors	25 12	\$6.23
1831 %" dia Top Pivot/Guide	100 3.5	\$.850	2010 Pivot Lock	25 10	\$10.87	2036 Side Mount 21/4 DR Guide	25 4.9	\$4.52
1836 Carpet Riser	25 2.3	\$1.71	2011 Floor Bracket	25 9.0	\$6.66	2037 <i>Guide</i> 134" Doors	50 13	\$3.93
1837 3/8" Dia Bot. Pivot	100 4.3	\$1.22	2016 1¾" Side Mnt Bifold Plate	25 12	\$7.28	2038 <i>Guide</i> 1%" Doors	50 13	\$3.93
1861 Jamb Bracket	50 2.5	\$1.06	2017 1¾" Side Mnt Bifold Plate	25 12	\$7.28	2040 Rout Groove Cover	25 1.3	\$2.68
1922 Top Guide ¾" Doors	25 3.1	\$2.81	2018 2¼" Side Mnt Bifold Plate	25 12	\$7.28	2042 1¾" Side Mnt Plate	25 11	\$6.06
1926 Top Guide 11%" Doors	25 3.5	\$2.86	2020 Hanger Sliding Door	25 29	\$28.10	2043 1¾" Side Mnt Plate	25 11	\$6.06
1929 Top Guide 1%" Doors	25 3.5	\$2.73	2022 1¾" Side Mnt Hanger	30 25	\$30.56	2044 21/4" Side Mnt Plate	25 11	\$6.06
1972 Top Guide ¾" Sidemount	25 4.4	\$3.77	2023 1¾" Side Mnt Hanger	30 25	\$30.56	2054PLBG Mult-Door Pull Catch	10 1.5	\$10.23

Bulk Part #	Pkg Lbs.	List Pr.	Bulk Part #	Pkg Lbs.	List Pr.	Bulk Part #	Pkg Lbs.	List Pr.
2055 Track Stop	25 9.0	\$6.93	2138 Nylon Guide 1%" Doors	100 1.6	\$1.16	2238 Hanger. ¾" Offset	100 11	\$1.41
2056 2020 Hgr. Retainer	25 9.0	\$1.90	2155 Door Stop	50 1.6	\$1.20	2312 Univ. Hanger %" Whl-V Trk	50 11	\$6.84
2075 Glass Door Hanger	1 2.4	\$54.88	2165 Track Stop	100 4.4	\$2.19	2551 Pocket Guide 13/8" Doors	50 1.2	\$.516
2083 Guide Finished Floor	25 1.5	\$3.15	2175 <i>Guide ¾" Doors</i>	25 1.8	\$3.07	2680PLBG End Caps	50 2.3	\$2.26
2084 Guide Subfloor	25 1.8	\$3.17	2206 Univ. Hanger. 1/16" Offset	100 7.1	\$1.25	2682PLBG End Caps	50 2.3	\$2.26
2118 Nylon Guide 11/8" Doors	25 2.2	\$3.17	2208 Univ. Hanger. ¾" Offset	100 7.1	\$1.26	2802 Hanger 7%" Wheel	50 7.6	\$3.92
2134 Guide 11/8" or 13/4" Doors	25 2.4	\$2.64	2216 Hanger. 1/16" Offset	100 9.7	\$1.37	2812 Hanger 7%" Wheel	50 12	\$5.57
2135 Guide ¾" or 1¾" Doors	100 7.5	\$1.32	2226 Hanger. 1/16" Offset	50 7.4	\$2.68	2815 Ball-Bearing 7%" Wheel	50 13	\$8.16
2136 Carpet Riser (Sliding Doors)	100 4.8	\$1.68	2228 Hanger. ¾" Offset	50 8.0	\$2.71	9027 1%" Rod Support	50 8.5	\$1.98
						9028 1" Rod Support	50 8.2	\$1.79

Policy Information

General

This price list supercedes all previous price lists. Prices, specifications and designs are subject to change without notice. Product design and plating may differ slightly due to modifications to the product since the catalogs printing.

Terms

All invoices are net 30 Days. A delinquent fee of 11/2% per month will be assessed on all unpaid invoices over 30 days old

Returned Goods

All goods being returned for credit must have prior written factory authorization, which will specify the exact items being returned, the quantities involved and the condition of the goods. Credit for returned goods MUST be applied to future orders(no checks issued). Goods are to be returned to us freight prepaid and will be subject to a 25% handling, inspection, and restocking charge. No credit issued on non-stock items or items more than one year old. Credit is good for one year from date we received the return. After one year, it expires.

Cancellation

Orders for special goods, accepted by us and placed in production, are non-cancellable except by written consent and are subject to a 25% minimum service charge.

Broken Packages

Prices shown are for FULL Standard packages (unless otherwise specified). Add 25% for less than full case/carton packing quantity. We reserve the right to increase an order to a standard package unless specifically informed to ship exact quantities only.